# HAY AND FORAGE

CASE

The second

Def OS





# HAY AND FORAGE

\_\_\_\_D@108

When crop and weather conditions are just right, you need to bale as much as you can as fast as you can — while **producing the highest-quality product possible**. Maximize every minute of hay-harvesting season with conventional hay tools from Case IH. Proven to increase your operation's efficiency, our conventional hay tools allow you to **cover more acres per hour while still delivering consistent, high-quality hay.** 

No matter how you prefer to cut or package hay, Case IH offers a growing lineup of innovative equipment to harvest and handle your product and meet your operation's individual needs.

<sup>44</sup> We've had two Case IH Disc Mower Conditioners and they just do a great job. The adjustments are simpler than with competitive models. You set the machine on the ground with your hydraulics and go. The red machines are simple, reliable and easy to deal with. In the past, we ran competitive equipment, but the Case IH DC Series is far and away a better machine.<sup>77</sup>

Frank Glenn, Glendale Farms

#### HAY AND FORAGE

High-efficiency Hay Overview 4–5
MOWING AND CONDITIONING
Mounted Disc Mowers
Pull-type Disc Mowers
Disc Mower Conditioners10-17
Sickle Mower Conditioners18-19
RAKING
Wheel Rakes

BALING
RB6 HD Pro Series Round Balers 22-23
RB5 Series Round Balers
Utility Round Baler
Round Baler Additional Features <b>30-31</b>
Model Comparison
SB Series Small Square Balers34-35
Commercial Small Square Balers36-37
Small Square Baler Additional Features

CASE II

#### HARVESTING

Pull-type Fora	e Harvesters .				.40-	-4	1
----------------	----------------	--	--	--	------	----	---

#### HAY ESSENTIALS

Bale Handling Attachments 42–43
Application Equipment
Twine
Net Wrap
Silage Film

Specifications																.50-60
----------------	--	--	--	--	--	--	--	--	--	--	--	--	--	--	--	--------

# CASE IH HIGH EFFICIENCY HAY

Whether you feed hay, store hay, sell hay, farm part time or run a custom-haying operation, your goal remains the same: put up the highest-quality hay. No matter the crop type or field conditions, Case IH conventional hay equipment offers durable mowers, efficient rakes, high-capacity feeding systems and belts and rollers to consistently build high-quality, dense bales.

#### MOWING AND CONDITIONING

When mowing fields, numerous decisions contribute to total yield, forage quality and stand longevity. Choose from our proven line of disc mowers, including pull-type disc mowers and mower conditioners, for fast, clean-cutting performance and superior conditioning to get the most out of your fields.

- Case IH disc mowers handle tough conditions while delivering clean-cutting performance, maneuverability, durability and overall value.
- Case IH pull-type disc mowers feature a smooth ride, clean cut, superior trailing ability and easy tractor hookup.



#### RAKING

Move more hay faster with Case IH wheel rakes. Although it is often considered a low-cost implement on most operations, a hay rake can have a big influence on your forage crop, its value and overall quality. It's important to select and operate the right type of rake for both the crop you produce and the environment in which it's raised.

- Small or large fields, a few hundred bales or thousands, **Case IH offers** the ideal rake to fit every need.
- Easy adjustments allow Case IH rakes to **produce excellent**, **baler-ready windrows** in the harshest conditions.
- A durable and rugged design with **heavy-duty**, **long-lasting frames**, Case IH rakes are **built to handle high capacities and tough**, **uneven terrain**.

#### BALING

Case IH balers are known for producing great bale density — providing better efficiency and greater productivity. Choose from round balers, small square balers or commercial small square balers to best fit your operation. From baling wet silage to dry hay to straw or stalks, we have the baler for your operation.

- Case IH round balers **handle whatever your operation bales**, including wet silage, dry hay, straw and corn stover/stalks.
- Case IH small square balers **crank out high-quality bales up to 4.3 feet long** in all kinds of crops and conditions.
- Case IH commercial small square balers are built with additional heavy-duty features for high-volume operations to handle challenging baling conditions, season after season.

### HAY TOOLS MOWING AND CONDITIONING

# DISC MOWERS MD73/MD83/MD93

Case IH disc mowers handle tough conditions while delivering clean-cutting performance, maneuverability, durability and overall value.

#### **CUTTING WIDTH:**

#### DISC SPEED:

• 5'6"-9'2"

#### CUTTING HEIGHT:

• .063" - 3.25"

- .. . . . . . . . . . .
- Up to 3,000 RPM

#### PTO HP REQUIRED:

• 35 – 60 HP

#### **CURRENT MODELS**

1093

PASS

- **MD73:** 6'8" cutting width including 5 oval cutting discs.
- MD83: 7'10" cutting width including 6 oval cutting discs.
- **MD93:** 9'2" cutting width including 7 oval cutting discs.

#### IMPROVED SUSPENSION FOR HASSLE-FREE TRANSPORT

- When in the transport position, the MD73, MD83 and MD93 models become compact packages with ride stability and plenty of ground clearance.
- The cutterbar transport lock automatically engages for a secure hold.
- The cutterbar is spring-balanced from end to end, allowing the mower to glide over uneven terrain smoothly. It's adjustable for all conditions.
- The V-belt tension spring has an easily visible indicator for quick inspection of belt tension; changing belt tension is convenient with **single-point** adjustment and no shields to remove.
- A tethered pin activates the flotation spring for cutting and is repositioned when using the parking stand.

#### HEAVY-DUTY CUTTERBAR

- Standard three-year cutterbar warranty covers all internal drive components.
- Cutterbar handles most crop conditions, from wet fields to downed crops.
- Built with heat-treated components, the cutterbar stands up to extreme conditions.
- Modular cutter design provides durability and serviceability.
- MD3 mowers feature convenient quick-change knives.
- For enhanced protection from rocks and collisions, each disc is equipped with an **easily serviceable shock hub.**

#### QUICK-HITCH COMPATIBILITY

• For quick and convenient hookup and removal, all MD3 mowers feature a **Category 2 hitch that is quick-hitch compatible.** 







# PULL-TYPE DISC MOWERS | TD103

The Case IH TD103 pull-type disc mower features a smooth ride, clean cut, superior trailing ability, low transport height and easy tractor hookup.

#### **CUTTING WIDTH:**

**CUTTING HEIGHT:** 

• 0.95"-3.2"

#### DISC SPEED:

• 10' 4"

• 2,835 RPM

- PTO HP REQUIRED:
- 60 HP

#### CURRENT MODELS

• **TD103:** 10'4" cutting width including 8 oval cutting discs.

#### **VERTICAL & LATERAL FLOTATION**

- A large-diameter, **adjustable**, **rear spring is attached to the main frame** and cutterbar on the rear left- and right-hand sides.
- Position of springs provides both **vertical and lateral flotation**, allowing the machine to cut evenly in tough terrain and **provides additional cutterbar protection**.
- **Easy nut adjustment** at the top of the spring provides the ability to **increase or decrease flotation.**

#### **CAN-DO CUTTERBAR**

- End discs co-rotate and provide a narrower swath of 95 inches.
- The cutterbar on the TD103 mowers utilizes the same modular design and features as the MD3 disc mowers, including:
  - Quick-change knives
  - Modular design
  - Shock Hub protection to minimize repairs
  - Three-year cutterbar warranty

#### EASY TRANSPORT

- Hookup and disconnect is quick and easy with a simple clevis hitch.
- The TD103 model can be pulled by lighter-weight tractors, as weight is pulled, instead of carried, on a 3-point hitch.
- A holding bracket keeps PTO shaft off the ground for storage, and keyhole slots are available for the hydraulic hoses.

#### TRAILING SIMPLICITY

- The Case IH TD103 pull-type disc mower features a **smooth ride**, clean cut and superior trailing ability.
- The side-pull tongue design centers behind the tractor hookup for easy transport.
- The crop deflector shields, located behind each cutterbar's end, direct crop into a wide swath inside the tire path.



HAY TOOLS MOWING AND CONDITIONING

## DISC MOWER CONDITIONERS Center Pivots: DC105/DC125/DC135/DC165

CAC

natio

Case IH disc mower conditioners offer fast cutting and high-quality conditioning for superior hay quality and windrow formation.

#### **CUTTING WIDTH:**

• 9' 2" - 16'

#### **CUTTING HEIGHT:**

• 0.95" – 3.2"

#### **DISC SPEED:**

• 2,250 – 3,000 RPM

#### **PTO HP REQUIRED:**

• 65 – 100 HP

#### **CURRENT MODELS**

- **DC105:** Glide through lush stands of alfalfa, acres of dense grass and even tough cane crops, at high ground speeds.
- **DC125:** Power through stands to deliver a quality cut for excellent hay quality.
- **DC135:** Provides industry-leading cut and crimp for superior hay quality and optimal windrow formation with a 13' cutterbar width and eight discs.
- **DC165:** Provides industry-leading cut and crimp for superior hay quality and optimal windrow formation with a 16' cutterbar width and 10 discs.

#### **CLEANER, CLOSER CUT**

- The low-profile cutterbar and wide discs cut closer and cleaner, promoting faster, healthier crop regrowth.
- More counter-rotating discs provide efficient crop feeding into the conditioners.
- Reduced crop travel between cutterbar and conditioners minimizes plugging.

#### VERSATILITY


- Fine-tune your cutting based on crop conditions by easily adjusting windrow-forming shields, swathgate, cutting height and conditioning roll pressure without tools.
- **Heavy-duty, quick-change knives** cut change time in half and are reversible for double the cutting life.
- Choose either the **drawbar swivel hitch or 2-point swivel hitch** with DC103, DC135 and DC165 models for maximum turning performance **with zero driveline wrap-up.**
- The DC103 disc mower is also available with a standard clevis hitch.

#### DURABILITY

- The fully encased modular design provides **superior hillside lubrication** and contains any system failures due to no free-flowing oil between each module.
- Each module is **protected from damage by an external shear hub** located under the disc and on top of the module.

All DC3 mower conditioner cutterbars are backed by a three-year warranty on all internal drive components.





### HAY TOOLS MOWING AND CONDITIONING

# DISC MOWER CONDITIONERS | Side-pull: DC93/DC103

Case IH disc mower conditioners offer producers the ability to produce high-quality hay without the need for additional horsepower.

#### **CUTTING WIDTH:**

• 9' 2" - 10' 4"

#### **CUTTING HEIGHT:**

• 0.95" – 2.7"

#### DISC SPEED:

• 3,000 RPM

#### PTO HP REQUIRED:

• 65 – 80 HP

#### **CURRENT MODELS**

- **DC93:** 9'2" of cutting width available with rubber roll or flail conditioning.
- **DC103:** 10'4" of cutting width glide through lush stands of alfalfa, acres of dense grass and even tough cane crops, at high ground speeds.

#### CLEANER, CLOSER CUT

- The low-profile cutterbar and wide discs cut closer and cleaner, promoting faster, healthier crop regrowth.
- More counter-rotating discs provide efficient crop feeding into the conditioners.

• Reduced crop travel between cutterbar and conditioners minimizes plugging.

#### VERSATILITY

CASEH

- Fine-tune your cutting based on crop conditions by easily adjusting windrow-forming shields, swathgate, cutting height and conditioning roll pressure without tools.
- Heavy-duty, quick-change knives cut replacement time in half and are reversible for double the cutting life.
- The DC103 disc mower is also available with a standard clevis hitch.

#### DURABILITY

- The fully encased modular design provides superior hillside lubrication and contains any system failures due to no free-flowing oil between each module.
- Each module is protected from damage by an external shear hub located under the disc and on top of the module.

#### HYDRAULIC HEADER TILT

- Quickly make cutting height changes without tools by simply pulling a pin.
- The tilt system is built into the header lift system.
- Hydraulic header tilt is standard on the DC103 and optional on the DC93.

#### SIMPLIFIED DRIVELINES

- Driven from the left side of the machine, delivering consistent power across all key functions.
- Swivel gearbox does not require a steering link, so the PTO shaft maintains perfect alignment.

#### FASTER DRY DOWN

- Both the roll and flail conditioning systems provide a best-in-class conditioning-to-cut width ratio.
- A thinner crop mat passes through the system for consistently thorough crop conditioning.
- Wider system allows for wider swaths, so more crop is exposed to the sun for better natural dry down.

#### SWIVEL HITCH OPTIONS

• Choose either the drawbar swivel hitch or two-point swivel hitch for maximum turning performance with zero driveline wrap-up. PTO power is transferred from the front swivel gearbox to a second swivel gearbox at the rear of the tongue, maintaining perfect alignment of the output driveshaft to the cutterbar- and conditioner-drive gearbox on the left side of the unit.





# **SUPERIOR CONDITIONING**

The wider conditioners on the DC3 series disc mower conditioners allow for a thinner crop mat, **leading to uniform conditioning and greater sun exposure to the swath.** The result is a faster drydown.

#### RUBBER ON RUBBER

- For thorough conditioning of leafy crops; provides **full-stem crimping and cracking while delicately handling leaves.**
- Constructed with high-wear rubber for years of life.
- Available on all models.

#### STEEL ON STEEL

- **Chevron steel-on-steel conditioning rolls** offer long life and durability in abrasive soils or rocky conditions.
- The **11-flute chevron pattern** provides aggressive full-stem crimping a true advantage in cane-type crops and high-volume grasses.
- Available on the DC103, DC135 and DC165 models.

### FLAIL CONDITIONING

- The Case IH **flail system provides a scuffing action** on the stem, removing the waxy outer layer for faster drydown in grass.
- The **semi-swinging design** ensures the crop is released at the optimal position to create fast-drying, uniform windrows.
- Available on the DC93, DC103 and DC135 models.





#### EASY ADJUSTMENTS

- The torsion-bar's roll-pressure design applies **equal force to the conditioning rolls for greater consistency** and less strain on the machine.
- The torsion-bar design has a **single point of adjustment** to fine-tune the roll pressure.
- Several systems on the disc mower conditioners **can be adjusted without tools**, adapting to current crop conditions and producing the highest-quality hay possible, including:
  - Windrow Formation: Swathgate and forming shields are easily adjusted without tools; spread wide or narrow to fit your needs
  - Conditioning Roll Pressure: A single point of adjustment fine-tunes the roll pressure
  - Knife Maintenance: Easy access allows you to change the quick-change knives in seconds
  - Cutting Height: Repositioning a pin in the hydraulic tilt cylinder changes the cutting height

### CASE IH EXCLUSIVE\* \*Excludes other CNH brands.

# **MODULAR CUTTERBAR SYSTEM**

Used in all Case IH disc mowers and conditioners.

#### **MODULAR DESIGN**

- Independent modules eliminate free-flowing oil throughout the cutterbar, making for easier serviceability and maintenance.
- Superior hillside lubrication maximizes performance.

#### SHOCK HUB PROTECTION

- Each module is protected by an **external shear hub** that takes the damage from a severe impact.
- Repairs are fast and convenient no need to open the module, exposing the lubricants to chaff and debris.



# **INTUITIVE DESIGN**

#### QUICK-CHANGE KNIFE SYSTEM

- Quickly change dull or damaged blades in one-third the time of a standard knife system.
- Scrapers prevent the buildup of debris on the underside of the disc, ensuring easy blade changes.

#### EASY SERVICEABILITY AND MAINTENANCE

- The front curtain and hood conveniently fold up to allow complete access to the cutterbar for service and maintenance.
- The right-hand shield lifts to provide access to the right-hand of the cutterbar and reduces overall width for road transport.
- The left-hand shield swings open to cutterbar and driveline component access.

#### ADJUSTABLE GROUND PRESSURE

- To ensure a clean cut, ground pressure can be adjusted to field conditions.
- An easily accessible and adjustable coil spring controls the suspension by lengthening or shortening the spring as needed.

#### CONSTANT VELOCITY JOINT

- **Overload protection is standard** on the Case IH TD103 pull-type disc mower.
- Primary PTO uses an 80-degree constant velocity joint at the tractor end to **permit tight turns, reduce noise and extend service life.**
- Standard tractor tire bumpers protect PTO driveline and tractor tires.
- Tilt is adjustable from 2–10 degrees using a mechanical turnbuckle.

#### UNMATCHED RELIABILITY

- Shock protection to minimize repair expense.
- Discs protected from internal gear damage by the drive hub.
- Three-year cutterbar warranty includes one full year of base factory warranty, plus two additional full years and unlimited hours of extended factory disc cutterbar warranty.





# SICKLE MOWER CONDITIONER SC101

Case IH sicklebar mower conditioners deliver fast-cutting, high-quality conditioning, turning acres of standing crop into high-quality hay.

#### CUTTING WIDTH:

#### WINDROW WIDTH:

• 14', 16' and 18'

#### SWATH WIDTH:

• 96"

• 38" – 60"

#### PTO HP REQUIRED:

• 70 HP

#### SELF-PROPELLED CAPACITY AND MANEUVERABILITY

- For self-propelled capacity and maneuverability at a pull-type price, fit an HDX 2 series sicklebar header to the SC101.
- Choose one of three cutting widths: 14' 3", 16' 3" and 18' 3".
- Center-pivot design with hydraulic tongue swing and 1,000 RPM hydrostatic drive.

#### **CONDITIONING ROLL OPTIONS**

- **Rubber on Rubber:** Chevron rubber rolls provide full-stem crimping and cracking while delicately handling leaves.
- Steel on Steel: Chevron steel rolls offer long life and durability in abrasive soils or rocky conditions.



### HAY TOOLS RAKING

### WHEEL RAKES WR102/WR201/WR302

Wheel rakes are built to handle high capacities. Featuring quick, simple adjustments and heavy-duty construction ensure season after season of durability.

#### **RAKE TYPE:**

• Carted and Folding V

#### **RAKE WHEELS:**

• 8 – 16 Wheels

WORKING WIDTH:

### • 16.4"-31"

### PTO HP REQUIRED:

• 30-40 HP

#### **CURRENT MODELS**

- **WR102:** Features the availability of eight, 10 or 12 wheels, making it easier for operators to build windrows perfectly matched for their crop and field conditions.
- WR201: Features the availability of eight or 10 wheels, creating versatility to adapt to the demands of making quality hay each and every cutting.
- WR302: Features the availability of 12, 14 or 16 wheels, creating versatility to adapt to the demands of making quality hay each and every cutting.

#### **DURABLE AND RUGGED**

- Case IH WR series wheel rakes feature durable, heavy-duty frames built to handle high capacities and tough, uneven terrain.
- The generous rake arm clearance accommodates higher-volume raking.
- Rake sections float over uneven terrain without hang-ups.

#### **EFFORTLESS TRANSPORTATION**

- Achieve **faster raking speeds** without sacrificing performance and hay quality.
- Rake folds on top of cart for easy transport from field to field.
- Simply push a lever to raise and lower the rake wheels.

#### QUICKLY AND EASILY ADJUST RAKES

- Adjust the raking beam angle to form loose windrows for more airflow or a tighter windrow if conditions are dry or windy.
- An optional single-side-opening kit allows for independent operation of each side (WR201 and WR302 models).
- In tight spaces or when finishing up a field, **rake with only one side** of the wheel rake (WR102 model only).
- Adjust windrow width from the comfort of the tractor seat with a hydraulic adjustment option (WR302 model).





### HAY TOOLS BALING

### **ROUND BALERS** RB6 HD Pro Series

Salt States The Salt

The all-new RB6 HD Pro series balers are built to handle high annual bale counts. Engineered for the demands of wet and heavy silage, these top-of-the-line balers provide versatility for any crop with high-capacity performance and speed. Fewer moving parts and less chains mean lower overall maintenance and more productivity.

#### BALE WIDTH:

#### BALE WEIGHT:

• 47.25"

**BALE DIAMETER:** 

• 36"-75"

### • Up to 2,280 lb.

#### PTO HP REQUIRED:

• 100 HP

#### **CURRENT MODELS**

- **RB456HD Pro:** Available in two cutting systems. Silage compatible, the baler is equipped with a rotor feeding system to handle thick and heavy windrows.
- **RB466HD Pro:** The largest round baler offered by Case IH boasts the same features of the RB456HD Pro baler, producing bales with a maximum width of 75 inches.

State of the

#### NEW HEAVY-DUTY DRIVETRAIN

- Efficient transfer of power with the new heavy-duty main gear box that drives from both the left and right.
- Main drive is equipped with a heavy-duty cut-out clutch for superior overload protection.

#### **EXTRA-WIDE PICKUPS**

- Equipped with an extra wide, 82-inch tine-to-tine, heavy-duty 5-bar pickup. The five bars provide more teeth to engage the crop for a smooth delivery into the feeding system.
- Easily follow contours and prevent crop scuffing while turning on headlands with a castering gauge wheel option.

#### **VERSATILE FEATURES**

- All HD Pro balers are silage-capable and equipped with a rotor feeding system to handle thick and heavy windrows.
- Two cutting systems are offered to provide the cutting lengths your farm requires.
  - Rotor-cutter models can be fine-tuned to provide a cut length as small as 1.6 inches

- Choose from a medium cut 13-knife, fine cut
   25-knife rotor or a rotor feeder model without knives
- An active drop floor senses the load and automatically opens without operator input, avoiding potential plugs.

#### **BALE FORMATION**

- HD Pro balers are equipped with endless belts.
- A dual roll drive system improves power transfer and eliminates belt slippage.
- Inside the chamber, an all-new roll layout utilizes fewer moving parts while forming dense bales.
- In-cab bale density control allows for tighter or softer cores, plus a separate density setting controls the outer portion of the bale.
- Core size can be adjusted to make a bale that is ideal for your operation.

#### LUBRICATION

- Automatic chain oiling is standard and includes a one-gallon tank that extends chain life and reduces maintenance.
- Convenient standard grease banks to lubricate several areas from one location.
- Optional automatic greasing system ensures constant greasing and longer bearing life.
- Easily set the greasing rate from the monitor.

#### **NEW USER INTERFACE**

- All-new user interface is intuitive and includes additional functionality.
- Field settings allow the user to set up to 60 fields or customers to track information including bale count, number of cut and uncut bales and average moisture.
- Bale settings including bale density, size and wraps — can be named and saved for future jobs.



### HAY TOOLS BALING

### **ROUND BALERS** RB5 Series

Whether you're baling wet silage, dry hay or straw and stalks, the RB5 series round balers have the right fit for your operation.

#### **BALE WIDTH:**

• 46.5"-61.5"

#### **BALE DIAMETER:**

• 36"-72"

**BALE WEIGHT:** 

• 300 – 2,500 lb.

#### PTO HP REQUIRED:

• 45 – 105 HP

#### **CURRENT MODELS**

CASEI

CREMTON RU

• RB455 Round Baler: Features durable components for operating in any environment and has configurations for hay, silage, rotor cutter and rotor feeder.

CASE

- **RB465 Round Baler:** Low-profile design lets the pickup float over ground contours, gently gathering crop and saving nutrient-packed leaves.
- **RB565 Premium Round Baler:** Provides thorough windrow feeding from the pickup into the bale chamber, and a feeding system with more capacity.
- **RB565 Premium HD Round Baler:** Features a rugged design to handle silage loads.

#### **ROUND BALER FAMILY**

- With a reputation as the hardest-working balers in the business, RB5 series round balers have the technology you need to be ready when it's time to make hay.
- Designed for the toughest crop types and conditions, Case IH RB5 balers are built to provide superior bale shape and density.
- Easier maintenance and serviceability allow you to spend more time where it counts in the field baling hay.


#### **CONSISTENTLY PRODUCE HIGH-QUALITY HAY**

- Case IH RB5 series round balers give you the flexibility to **bale more wet or dry crops in less time.**
- No matter the crop type or field conditions, the RB5 series round balers have wide pickups, high-capacity feeding systems and durable belts and rolls to consistently build dense bales.
- Spend more time in the field with features such as tool-free adjustable gauge wheels and swing-open access panels for easier maintenance and serviceability.

#### **DURABLE PERFORMANCE**

- The heavy-duty pickup features **stronger**, **more durable components** to increase the wear life of the equipment.
- The "premium laced" belt and "endless" belt are designed with higher tensile strength for improved durability and better belt tracking.
- The reliable net wrap system has an **independent up-cut knife system** to create less stress on components, which results in a **more reliable wrapping system**.
- The main driveline is protected by a **heavy-duty**, **high-torque cutout clutch**, not a friction disc-style clutch that requires maintenance and adjustment.





#### FEEDING SYSTEMS

- Case IH RB5 balers offer two different feeder options to meet the needs of your operation:
  - Overshot: Available in hay and silage models. The pickup delivers the crop to a large rotor that drives material over the top and into the bale chamber, allowing for high baling speed and excellent core formation in a diverse range of crops and conditions. The rotation of the feeder rotor provides smooth, uninterrupted crop flow and provides high capacity
  - Undershot: Available in rotor models. The large diameter rotor receives the crop from the pickup and pulls it under the rotor. A hydraulic drop-floor provides an easy method for fast removal should a crop plug or debris enter the baler

#### **ROTOR-CUTTER SYSTEM**

- The RB456A and RB465 are available with an integrated, **high-capacity rotary feeding system** that delivers outstanding cut quality for operators desiring a processed bale.
- Balers are equipped with a 15-knife chopping system with 2 9/16-inch spacing.
- Crop is delivered from the pickup to the high-capacity rotor. The rotor pulls the crop across the knife bed, **delivering processed crop with a fine-tuned cut length.**
- All rotor models are equipped with a hydraulically activated drop floor that can be lowered if a blockage occurs. If the bale does not need to be cut at that time, the knives can be lowered from the cab using a hydraulic remote valve on the tractor.
- For protection against rocks and foreign objects, each knife is **individually springprotected to keep you in the cab** and not repairing broken or bent knives.
- To fine tune the desired cut length, knives can be **easily removed without tools.** Knife blanks are provided to use in place of a knife that has been removed.
- Benefits of using a Rotor-Cutter Baler:
  - **Bale Density:** As smaller pieces of hay are easier to compact, bale density is improved because the crop packs more tightly
  - Silage: Improved density minimizes oxygen inside the bale, resulting in a silage bale with better fermentation and less spoilage. This creates silage with better feedability, enhanced lactic acid and high in energy to improve your bottom line
  - Bedding: Straw cut into smaller pieces increases absorbency to improve pen cleanliness for improved animal health

- Bale Grinding: Speed up your tub grinding time as processed bales will break apart much faster. As the bale is already cut to length, time to mix the ration is shortened, reducing hours on the tractor and freeing up time for other activities
- Less Waste: University studies have shown bales with a crop cut length of 4 inches or less are easier for the animal to consume. Longer, uncut crop can be pulled from the feeder, dropped and likely stepped on. Smaller hay is less likely to be pulled out of the feed and dropped outside the bunk

#### **ON-BOARD MOISTURE SENSOR OPTION**

- The sensor provides a wide moisture range reading of 7% to 60%.
- A low- and high-moisture setting alert can be easily set by the operator.
- Moisture is **shown on the current baler monitor** eliminating the need for an additional monitor.
- The monitor will show moisture of current bale and average of the previous bale.

#### EASILY ADJUSTABLE GAUGE WHEELS

- RB5 balers are equipped with convenient no-tool adjust gauge wheels.
- Choose between straight arm or castering.
- The castering option reduces crop scuffing when following curved windrows or turning on headlands.

#### HOSE AND HARNESS HOLDER

- Conveniently routes hoses and harnesses above and away from the PTO to avoid potential damage.
- A fold-down support holds the PTO shaft during storage.
- A self-locking, short hitch pin mechanism prevents crop dragging when baling tall windrows.

#### **HEAVY-DUTY CUT-OUT CLUTCH**

- For reliable protection of the baler driveline, all RB5 balers utilize a heavy-duty cut-out clutch.
- The cut-out clutch automatically disengages in the event of a plug.
- Idling down the tractor will reengage the clutch no waiting for friction disks to cool.
- Cut-out clutches are **maintenance-free and allow for more consistent power** to be transmitted to the baler.





### **ROUND BALERS** Utility

The new Case IH RB456A utility round baler is built to meet the needs of rural lifestyle ranchers and small farmers. Packed with value-added features showcased on the RB5 series balers, the RB456A offers updated features that give it big baler benefits for smaller operations and provides affordable, reliable baling and performance.

#### BALE WIDTH:

#### BALE WEIGHT:

• 46.5"

#### **BALE DIAMETER:**

• 36" - 60"

• 300 – 1,000 lb.

#### PTO HP REQUIRED:

• 45 HP

#### **CURRENT MODELS**

**RB456A:** A compact baler designed to make quality hay bales. When a window of opportunity opens up, you'll be ready with this machine that is easy to hook up, operate and maintain.

CASE CASEL

CASE

#### PICKUP

- Pickup is 30% wider than the previous model.
- With a 60-1/2-inch width pickup measured from tine-to-tine and 68-inch width overall, the RB456A can handle wider windrows without the need for additional gathering wheels.
- Two adjustable gauge wheels protect the pickup in rougher fields.
- Equipped with a reciprocating stuffer to start the bale and provide full chamber width feeding.
- Optional hydraulic pickup lift provides additional convenience.

#### **BALE FORMATION**

- Six belts provide additional crop control as well as more area to apply pressure to control density and bale shape.
- Utilizes a proven combination of rolls and belts to create excellent-shaped, dense bales.
  - Similar to the roll and belt configuration found in the Case IH RB5 series balers
  - Allows for easy core starting in challenging crop conditions and outstanding density if desired

#### **BALE WRAPPING**

- Upgraded wrapping system found in Case IH RB5 series balers.
- Easy to set and make adjustment to provide outstanding net spreading.
- Three bale wrapping options: twine only, net only or net and twine combination.

#### **NEW MOISTURE SENSOR OPTION**

- Provides real-time, on-the-go crop moisture data to assist with the hay making decisions without the need for an additional monitor.
- Sensor provides accurate reading from 7% to 60%.
- Available with the net-only or net and twine configuration with Deluxe monitor.
- View two moisture readings on the monitor.
  - One reading is the moisture of the current bale being made
  - The other reading is the average moisture of the last bale made





# **ROUND BALERS** ADDITIONAL FEATURES

#### **BELTS BUILT TO LAST**

Belts can make or — literally — break your season. That's why Case IH has two kinds of belts to suit your needs and your budget, both made for long life.

#### PREMIUM LACED BELTS

- Provide durability and flexibility while delivering excellent value.
- Use Mato<sup>®</sup> fasteners with **long-lasting cold-rolled loops.**
- Only available on Hay and Premium models.

#### **ENDLESS BELTS**

- Track better and maintain **crosswise rigidity and lengthwise flexibility** with no splices.
- Prevents belt failure from edge punctures or tears.
- Sealed edges prevent fraying.
- Three-year/15,000-bale warranty.
- Available on all models.

#### **IN-CAB CONTROLS**

• Monitor all baler functions through your choice of easy-to-use monitors that relay information from inside the bale chamber.

#### DELUXE MONITOR WITH KEYPAD

- Compact design.
- Black-and-white display.
- Large screen area.
- Menu screen navigation.
- User-friendly icons.
- 20-customer bale count storage.

#### ADVANCED FARMING SYSTEMS (AFS) PRO 700 MONITOR (ISOBUS OPTIONS)

- Color touch-screen controls for easier navigation.
- Connectivity with any ISOBUS-compliant tractor.
- May be installed in most tractors with an additional power cable.

#### TRACTOR AND BALER AUTOMATION

- This system controls the **tractor stop**, **bale film and bale eject functions** without any operator input required.
- When paired with a Case IH Puma<sup>®</sup>, Maxxum<sup>®</sup> or Vestrum<sup>®</sup> series tractor featuring a CVXDrive<sup>™</sup> continuously variable, PowerDrive powershift or ActiveDrive 8 dual-clutch transmission, operators can take advantage of ISOBUS Class 3 controls to automatically stop the tractor when the target bale size is reached.
- After that, **net film is automatically applied.** When the wrap cycle is complete, the baler **tailgate raises and lowers automatically to eject each wrapped bale.**
- Once the completed bale is ejected, simply move the tractor shuttle lever to the forward position and go.





# **ROUND BALER MODELS**

- The **RB456A** is a utility baler designed to make quality hay bales. When a window of opportunity opens up, you'll be ready with this machine that is **easy to hook up**, **operate and maintain.**
- The **RB455** features a simplified system with durable components for operating in any environment. It has configurations for **hay, silage, rotor cutter and rotor feeder.**
- The RB465 round baler features a 4×6-foot bale size; is configurable for hay, silage, rotor feeder and rotor cutter; and has a low profile design that lets the pickup float over ground contours, gently gathering crop and saving nutrient-packed leaves.

	RB456A	RB455	RB465					
Bale Size	4×5	4×5 ft.						
Bale Width		46.5 in.						
Bale Diameter	36-6	36-60 in.						
Bale Weight	Up to 1,000 lb.	400-1,800 lb.	400-2,200 lb.					
PTO HP (minimum)	40 HP	Rotor Cutter (100 HP); Rotor Feeder (85 HP); Hay (60 HP); Silage (65 HP)	Rotor Cutter (105 HP); Rotor Feeder (90 HP); Hay (70 HP); Silage (75 HP)					

- The **RB565 Premium** round baler is **designed for the toughest crops** and conditions and provides superior bale shape and density. It provides thorough windrow feeding from the pickup into the bale chamber and a feeding system with outstanding capacity.
- The **RB565 Premium HD** round baler has **greater performance in high moisture and extremely dry crops** thanks to the proven roll configuration used in other RB5 silage models. It also features improved capacity and durability with a new, heavy duty driveline that features a **higher torque limit clutch and Diamond Chains**.

	<b>RB565 PREMIUM</b>	<b>RB565 PREMIUM HD</b>							
Max Bale Weight	2,200 lb.	2,500 lb.							
Wrap	Net & Twine or Net Only								
Pickup	2.07M Heavy Duty								
Belts	Premium Laced (std)	Premium Endless							
Tires	High Flotation (2)	High Flotation (21.5L×16.1 10PR)							
Density System	Dual Hydraulic Density Cylinders/Manual Adjust or In-Cab Control								
Apron Belt Declutch	Available								
Drive Chain Sizes	Main Belt- 80H; Starter & Fixed Roll- 80	Diamond <sup>®</sup> Chain; Main Belt – 100; Starter & Fixed; Roll – 80H							
Sledge Frame Follower Rolls	Single Smooth	Dual Smooth & Spiral Grooved							
Backwrap Roll	3.5" Smooth	3.5" Rubber Spiral							
Nose Roll	5.5" Single Smooth	5.5 Single Smooth & 3.5" Chopping Roll							
Serpentine Roll	3.5" Smooth	4.5" Spiral with Scraper							
PTO Torque Rating	398 – 1,401 ft-lb.; 738 – 885 ft-lb.	398 – 1,549 ft-lb.; 738 – 1,106 ft-lb.							
Gearbox Output Shaft Diameter	1.6 in.	1.8 in.							

• The **RB456HD Pro** and **RB466HD Pro** round balers are built to handle high annual bale counts with new innovative features. Engineered to handle wet and heavy silage, these balers provide **versatility for any crop with high-capacity performance and speed**.

	RB456HD PRO	RB466HD PRO						
Bale Size	4 ×	4 × 5 ft.						
Bale Width	47.25 in.							
Bale Diameter	36–65 in.	36–75 in.						
Bale Weight	Up to 2,280 lb.							
PTO HP (minimum)	Rotor Cutter (120 HP);	Rotor Cutter (120 HP); Rotor Feeder (100 HP);						





# **SMALL SQUARE BALERS** | SB531/SB541

Case IH small square balers produce top-quality bales while getting the crop out of the field efficiently and reliably.

#### BALE CROSS SECTION:

• 14"×18"

#### PLUNGER SPEED:

• 93 spm

- PICKUP # OF TINES:
- 110 156

### PTO HP REQUIRED:

• 62 – 75 HP

#### **CURRENT MODELS**

- **SB531:** Features a dependable high-throughput rotary feeding system and uses a packer fork with two paired rotating fingers.
- SB541: Matches high-production needs of large-scale producers for maximum capacity.

#### SMALL SQUARE BALER FAMILY

- Case IH small square balers feature plenty of sturdy tines and an adjustable pickup gauge wheel.
- Create high-quality bales in all kinds of crops and crop conditions.
- Get the job done right with high-capacity features like wide pickups and heavy-duty, smooth, rotary feeding systems.

#### STURDY, CURVED FINGER TINES

- Gently lift the crop while keeping leaves intact.
- Rugged tine bars run on sealed ball bearings for long life and trouble-free operation.


#### PICKUP GAUGE WHEEL

- Standard pickup gauge wheel.
- Adjustable to five positions.
- Guides the pickup through the contours of the field.
- Helps **protect the pickup** in rough fields.

#### **TWINE TYING**

- Knotters are gear-driven and built for durability, consistent tying and low maintenance.
- Hard-surface material at **all wear points.**
- Bill hooks are **chrome plated** for extra durability and reduced maintenance.
- SB541 is also available with a **gear-driven wire twister**.





### HAY TOOLS BALING

### COMMERCIAL SMALL SQUARE BALER SB541C

The SB541C small square baler provides professional-grade performance for commercial operations, offering superior bale density and shape.

CASEI

#### BALE CROSS SECTION:

#### PICKUP # OF TINES:

• 14"×18"

an Fill will be u

#### PLUNGER SPEED:

• 93 spm

• 156

#### PTO HP REQUIRED:

• 75 HP

#### LARGER TWINE BOX

- The SB541C small square baler features a heavy-duty,
   8-ball twine box that is 35% larger than the standard twine box featured on the SB541 balers.
- Larger twine balls improve efficiency by allowing operator to **bale longer before needing to replace twine balls.**

#### LARGER WHEELS & TIRES

- The **SB541C** offers larger wheels and tires than the SB541 small square baler.
  - Left:  $14\text{-L} \times 16.1\text{-L}$
  - Right: 11-L  $\times$  14-L
- This increased size results in a smoother ride and less soil compaction.

#### **ENHANCED BALE CASE**

- 12-inch longer than the SB541 bale case.
- The longer bale case results in **increased crop control** for optimum bale shape.
- 19% thicker bale case than the SB541 for increased durability and life.

#### HYDRAULIC TENSION RAILS

- The hydraulically controlled rails provide four-way tension to build the heaviest bales possible and maintain consistency.
- A heavier lower cross rail alleviates bending at max pressure, resulting in heavier, denser bales with consistent length.

#### **ADDITIONAL FEATURES**

The **SB541C** is equipped with additional heavy-duty features to benefit high-capacity baling operations including:

- Hardened plunger rails for longer life.
- Hydraulic pickup lift to control the pickup from the tractor seat.
- Hydraulic tongue swing to quickly go from transport to field position.
- Cast iron wedges for longer life and better performance in straw.





# SMALL SQUARE BALERS ADDITIONAL FEATURES

#### HIGH CAPACITY FEEDING

• A huge **283-square-inch feed opening** allows SB balers to swallow large, uneven windrows.

#### HIGH-QUALITY FEEDING SYSTEM

- High-throughput rotary feeding system **delivers high capacity in any crop.**
- Heavy-duty, double-rotating tines overlap to feed crop smoothly and continuously.
- Adjustable double-packer fork folds hay into the bale chamber.
- **No-plug feeding system** effortlessly moves crop from the pickup area to the bale chamber with minimum shatter loss.

### EASY BALE-DENSITY CONTROL

- All SB series balers allow for **easy bale-density control** by adjusting the tension applied to the bale chamber for manual density control, tension springs are an economical choice.
- Baler **features a set-it-and-forget-it convenience** to ensure consistent bale weight and density.
- **Bales hold up to handling** from the rack to the elevator and from the barn to the bunk.
- **Hydraulic bale tension may be added** to the SB531 and SB541 and is standard on the SB541C.

#### EXTRA WIDE PICKUP

- The **SB541** and **SB541C** are equipped with wide **75-inch pickups** to devour heavy windrows.
- The pickups feature 6 rows with a total of 156 tines for an excellent sweep of crop.
- **Hydraulic pickup lift may be added** to the SB531 and SB541 to raise the pickup from the tractor seat.

#### **BALE CHUTE FOR EVERY OPERATION**

- **Quarter-Turn Bale Chute:** Dropping bales on the side for pickup with an automatic bale wagon keeps the twine off the ground, preventing deterioration from moisture.
- **Triple-Purpose Bale Chute:** To drop bales on their sides, flat side down on the ground, unbolt the left portion of the pan and use with the wagon hitch and chute kit to load wagons.

#### DEPENDABLE GEAR-DRIVEN TWINE KNOTTERS

- SB series balers features hard-surface material at all wear points.
- Bill hooks are chrome-plated for extra durability and reduced maintenance.
- SB541 is also available with a gear-driven wire twister.

#### BALE THROWER

- Smooth, reliable hydraulic drive throws the bales.
- SB series throwers handle bales up to **38 inches long and up to 70 pounds.**
- Easily operate the bale thrower from your tractor seat.
- Move the Case IH bale thrower to the left or right to fill the corners of the wagon.
- Adjust the belt speed to load the front or the back of the wagon.
- The simple design of the BTX11 allows for easy installation, adjustment and service.



# HAY TOOLS HARVESTING

# PULL-TYPE FORAGE HARVESTER | FHX300

The Case IH FHX300 pull-type forage harvester swiftly harvests crops. The 1,000 RPM driveline, heavy-duty components and wide crop heads harness big-tractor horsepower and turn it into high-capacity harvesting performance.

#### PTO HP REQUIRED:

• 180 HP

#### WINDROW PICKUP:

• 92"

#### CORNHEAD:

• 3-row 28-32"

#### **CROP PROCESSOR:**

• Optional

#### **CONVERT CROP INTO HIGH-QUALITY FEED**

- **25.5-inch throat opening** catches even the heaviest crops.
- Feedrolls move material smoothly and evenly into the rugged, **21-inch-diameter cutterhead**.
- 12 hardened-alloy knives chop evenly and efficiently and span the full width of the cutterhead, providing uniform length of cut and converting crop into high-quality feed.
- A powerful 1,000-RPM blower moves crops quickly to fill wagons and trucks fast.
- Works efficiently regardless of whether you're working in wet, heavy hay or an easy-to-blow crop, like corn.

#### **REMOTELY CONTROL THE SPOUT**

- Electronic remote controls allow you to rotate the spout 90 degrees to easily reposition and fill towed forage wagons or trucks to the left. From your tractor seat, you can control:
  - FHX300 feedroll direction either forward or reverse
  - Basic pickup functions
  - The standard hydraulic tongue swing from road to field position

#### PRECISE CUT-LENGTH ADJUSTMENT

- Control length of cut by:
  - Changing feedroll speed
  - $-\operatorname{Adding}$  or removing knives
  - Using one of five optional recutter screens
- Achieve a cut length from 3/16 to 7/16 inch with all 12 knives.
- With only four knives selected, achieve a cut length as long as 15/16 inch.

#### AUTO-STOP FEEDROLLS

- Detector stops feedrolls within a fraction of a second before metal can damage the cutterhead.
- Power is shut off to an electric clutch on the reversing gearbox that shifts to neutral and stops the power to the feedroll drive.
- The feedroll control switch allows you to back the material out of the feedrolls.
- After the metal is removed, the detector resets automatically.

#### MAXIMIZE FEED QUALITY

- The optional crop processor **maximizes feed quality** in corn silage, saving time and cost by chopping and processing in one operation.
- This results in:
  - Better fermentation
  - $-\ensuremath{\,\text{More effective fiber}}$  in the ration
  - Feed that's easier for livestock to digest

#### HEAVY-DUTY GAUGE WHEELS AND A FLOATING AUGER

- Heavy-duty gauge wheels are built compact for easy maneuvering in hilly terrain and smaller fields, while ground-hugging HDX20P windrow pickups gather the entire crop.
- Wheels help the pickup rise over swells and into dips without gouging.
- Open end pulls in wide windblown windrows.





# **BALE HANDLING ATTACHMENTS**

Use bale spears, bale forks and grips to move round and square bales safely and efficiently.



#### **BALE SPEAR**

Great for handling round bales. The longer center tine safely transports the bale and the two shorter lower tines maintains bale control.



#### **COMBO BALE/PALLET FORK**

The rotating steel tubes are mounted on two powerful stone fork tines and are hydraulically adjustable sideways. During bale handling, the steel tubes roll carefully under the bale.



#### **HEAVY-DUTY BALE SPLIT**

Transport and split bales. Both straw and silage bales fall apart in two pieces, simply and smoothly move them without complicated extra hydraulics.



#### PALLET FORK BALE SPEAR

Well-suited to handle round bales, the pallet fork bale spear has a longer tine to safely transport the bale, and the shorter tine keeps the bale from rotating.



#### STANDARD SQUARE BALE FORK

Featuring a simple, robust implement, the standard square bale fork can be used for both round and square bales.



#### **HEAVY-DUTY BALE GRIP**

Well-suited for smaller square bales, the heavy-duty bale grip features implement arms that distribute the pressure evenly over a large area, ensuring careful handling of the bales.



#### HEAVY-DUTY ROUND OR SQUARE BALE GRIP

The implement arms are extremely stable sliding plates that move along the main frame. When stacking, it is possible to lock either the right or left arm, making for easier work.



#### STANDARD ROUND BALE GRIP

Both the right and left arm can be locked independently, making it possible to stack bales tightly. The implement arms are designed so it is easy to reverse out from the bale.



#### PALLET FORK

The pallet fork provides maximum visibility for optimal fork placement. Whether you are moving hay bales, lumber or other products, this sturdy pallet fork attachment is great for hauling smaller loads.



# **BETTER BALES WITH BETTER APPLICATION EQUIPMENT**

Case IH automatic applicator moisture sensors accurately read moisture **percentages in real time, adjusting rates every three seconds** to match hay conditions. Large or small, our application process means your crops are baled at the **best quality possible, with minimal product waste.** 

### **ROUND BALERS**

 Automatic systems for round balers are equipped with two sensing discs, one mounted on each of the baler's sidewalls. The moisture sensor reads moisture from 6% to 60% on 300 and 600 series systems.

### SMALL SQUARE BALERS

 Sensors for the automatic system on small square balers consist of two star wheels that mount on the bottom of the bale chute. The moisture sensor reads moisture from 8% to 32% on 300 and 600 series systems.

### **EFFICIENT DESIGN WITH YOU IN MIND**

 Tanks and saddles are easy to install, operate and service. They are designed to be mounted out of the way of other baler operations for added safety.

# HAY ESSENTIALS | TWINE

Plastic twine from Case IH is **made in the USA** and continues to be the hay and forage industry's standard for quality.

#### PLASTIC BALING TWINE

- Tight bales that are **consistent in size**.
- **Uniform diameter and strength** to perform in harsh applications.
- Guaranteed knot and tensile strengths.
- Nontoxic to animals.
- **UV-stabilized** to withstand extreme sunlight.
- **Multiple colors** to customer-identify your hay.

#### BALEKEEPER PLASTIC TWINE

- Designed with the value-conscious farmer or operator in mind.
- Average breaking tension: Labeled knot or tensile strength.
- Available in the most popular knot/tensile strengths and lengths.
- Sharing many of the **same performance characteristics** of the twine from Case IH.

#### SISAL TWINE

- 100% biodegradable twine that helps keep your fields healthy.
- Uniform thickness.
- Mildew-resistant.
- Consistent tensile/knot strength.







# HAY ESSENTIALS | NET WRAP

By design, net-wrapped bales are smooth, weather-resistant, easier to move and store, and retain more leaves for more palatable, higher-quality hay.

#### FASTNET™ BLACK NET FILM

- Designed for use in **most round balers.**
- Provides superior coverage because it **keeps its shape** and doesn't get narrower as it's stretched.
- Completely binds bales from end to end, helping to keep the bale densely wrapped and more weather-resistant for higher-quality hay.
- Tight wrap means water quickly sheds off the bale.
- Springs off the bale for easy removal and hassle-free feeding, especially during winter months.
- Resists punctures and tears for safe and reliable transport.

#### **KNITTED NET FILM**

- 100% made in the USA.
- Knitted netting is light, easier to use and cost-effective.
- Lengths up to **11,800 feet** to enable longer runs between roll changes.
- Available in both white and green colors.
- Durable design **resists punctures and tears** for safe and reliable transport.
- Bright loading marker guides you in loading the roll in the baler correctly.
- Guaranteed length so you can maximize number of bales per roll.

- Proven **UV-stabilized** to withstand extreme weathering conditions.
- Red end-of-roll warning stripe to alert you the end of the roll is coming.

#### BALEKEEPER™ NET FILM

- Designed with the value-conscious farmer or operator in mind.
- Available in the most popular widths and lengths.
- Sharing many of the same performance characteristics of the net film from Case IH.



# HAY ESSENTIALS | SILAGE FILM

Costly silo and bunker storage can be eliminated with the use of Case IH silage film to produce economical, virtually spoilage-free bales.

#### SILAGE FILM

- Case IH silage film **provides high-puncture resistance and precise thickness** control for consistent, airtight wrapping performance.
- High stretch ability ensures a tight bale wrap without ripping.
- High-cling properties ensure bales stay wrapped.
- Available in **multiple thicknesses and strengths** to meet all your baling needs.

#### SILAGE REPAIR TAPE

CASEI

- Strong, white polyethylene tape is **ideal for repairing** your silage film, insulating and sealing.
- The repair tape features high UV and water resistance.





# **MOUNTED DISC MOWERS**

MODEL	MD73	MD83	MD93		
CUTTERBAR					
Cutting Width	6 ft. 8 in. (2 040 mm)	7 ft. 10 in. (2 400 mm)	9 ft. 2 in. (2 800 mm)		
Cutting Height		.95-3.25 in. (24-82.5 mm)			
Cutter Bar Tilt Angle		0°10°			
Cutter Bar Operating Range	+18°32°	+18°30°	+18°28°		
Breakaway Angle		19°			
Type Cutterbar		Modular			
Number of Discs	5	6	7		
Knives Per Disc		2 — reversible, swingaway			
Disc Cutting Diameter		19.7 in. (500 mm)			
Disc Drive		Bevel gears in sealed modules			
Disc Speed		3,000 RPM			
Cutterbar Shear Protection		Std Frangible splines in disc drive hub			
Swath Width Standard	80 in. (2 032 mm)	94 in. (2 388 mm)	110 in. (2 794 mm)		
DRIVELINE					
Driveline Protection		Belt drive to cutterbar			
Overrunning Clutch		On PTO shaft			
Belt Tension		Spring-loaded tensioner with adjustment gauge			
TRACTOR REQUIREMENTS					
Minimum PTO HP Required	45	55	60		
PTO Speed		540			
PTO Splines/Diameter		6-spline/1.375 in. (35 mm)			
HYDRAULICS/HITCH					
Hydraulic Circuits Required		1 remote			
Minimum Relief Pressure Required		1,500 psi (104 bar)			
3-Point Hitch Category		2			
DIMENSIONS & WEIGHTS					
Overall Width	138.75 in. (3 524 mm)	160.25 in. (4 070 mm)	181.75 in. (4 616 mm)		
Overall Length	42.5 in. (1 080 mm)	50.5 in. (1	283 mm)		
Height - Transport Position	98 in. (2489 mm)*	119.5 in. (3 035 mm)**	141 in. (3 581 mm)**		
Operating Weight	1,300 lb. (590 kg)	1,460 lb. (662 kg)	1,590 lb. (721 kg)		

# PULL-TYPE DISC MOWER

MODEL	TD103
CUTTERBAR	
Cutting Width	10 ft. 4 in. (3.15 m)
Cutting Height	.95–3.2 in. (24–81 mm)
Cutting Height with Optional High-Stubble Shoes	2.25-4.5 in. (58-115 mm)
Type Cutterbar	Modular
Number of Discs/Knives Per Disc	8/2
Disc Speed @ Rated PTO Speed	2,835 RPM
Cutterbar Shear Protection	Standard - Frangible splines in disc drive hub
Cutterbar Flotation	Vertical and lateral, adjustable springs
Swath Width	95 in. (2.4 m)
DRIVELINE	
Input Speed	540 RPM
Driveline Protection	Slip clutch and overrunning clutch assembly @ rear of PTO shaft
TRACTOR REQUIREMENTS	
Minimum PTO HP Required	60
PTO Splines/Diameter	6-Splines/1.375 in. (35 mm)
TIRES	
Tubeless Ag Rib Implement Tires	27×9.5-15 6PR
Max. Transport Speed	20 mph (32.2 kph)
HYDRAULICS/HITCH	
Hydraulic Circuits Required	2
Minimum Relief Pressure Required	1,500 psi (103 bar)
Drawbar Requirements – ASAE	ASAE Category 2 drawbar
DIMENSIONS & WEIGHTS	
Transport Width	10 ft. 10 in. (3.3 m)*
Overall Width	16 ft. 4 in. (4.9 m)
Transport Length	15 ft. 8 in. (4.8 m)
Operating Length	15 ft. 3 in. (4.6 m)
Transport Height	62 in. (1.6 m)
Ground Clearance w/ Header Fully Raised	11 in. (279 mm)
Operating Weight	2,610 lb. (1186 kg)

# SIDE-PULL DISC MOWER CONDITIONERS

MODEL	DC93 (ROLL)	DC93 (FLAIL)	DC103 (ROLL)	DC103 (FLAIL)
CUTTERBAR				
Cutting Width	9 ft. 2 in	. (2.8 m)	10 ft. 4	n. (3.16 m)
Cutting Height	1.1-2.7 in.	29-68 mm)	0.95-2.4 in. (24-60 mm) ro	l/1.1.–2.7 in. (29–68 mm) flail
Cutting Height w/ Optional High-Stubble Shoes		2.25-4.5 in. (	(58—115 mm)	
Cutting Height w/ Optional High-Stubble Shoe		2.25-4.5 in. (5	58—115 mm)	
Cutterbar		Modu		
Number of Discs/Knives	7,	/2		3/2
Disc Speed at 540 PTO		3000 R	PM*	
Module Protection		Shock hub	system	
Cutterbar Tilt Angle		2-1	-	
Cutterbar Tilt System		4-position hydr	aulic cylinder	
Cutterbar Shear Protection		3,000	-	
CROP CONDITIONING		0,000		
Cutterbar Flotation		Vertical and lateral,	adjustable springs	
Туре	Chevron rubber rolls	Rotor with 90 tapered flails	Chevron rubber or steel rolls	Rotor with 100 tapered flails
Length	90 in. (2			2 591 mm)
Diameter	,	10.4 in. (2		•
Roll Drive	4 HB V-belt and enclosed gear	4 HB V-belt	4 HB V-belt and enclosed gear	4 HB V-belt
Roll Speed	647 RPM	718 RPM standard / 1000 optional	647 RPM	718 RPM standard / 1000 optional
Adjustments	Hand crank; No tools required	Single point hand crank rotor hood; no tools needed	Hand crank; No tools required	Single point hand crank rotor hood; no tools needed
Swath Width	6 ft. (1.83 m)		7 ft.	(2.13 m)
Windrow Width	3-6 ft. (0.9-1.83 m)		3–7 ft. (	).9-2.13 m)
DRIVELINE				
Input Speed	540	RPM	540 or 1000 RPM standard hitcl	/540 only with swivel hitch option
Driveline Protection		Slip clutch and overrunning clutch	h assembly at rear of PTO shaft	
TONGUE & HITCH OPTIONS				
Tongue Style	Straigh	tongue		d tongue
Hitch Options	Standar	d clevis	Clevis, drawbar s	wivel or 2-pt. swivel
TRACTOR REQUIREMENTS				
Minimum PTO HP Required		5		80
PTO Shaft Spline/Size Requirements	540, 1.375	in. 6-spline	540, 1.375 in. 6-spline o	or 1000, 1.375 in. 21-spline
Hydraulic Remotes Required		2		
Minimum Relief Pressure		1500	psi	
Drawbar/Swivel Hitch-Drawbar/Swivel Hitch- 2-pt.	ASAE Cat 2	2/N/A/N/A	ASAE Cat 2/ASAE Cat 2	or 3/ASAE Cat 2, 3-N or 3
Electrical		7-pin electrical connect	or for transport lights	
DIMENSIONS* & WEIGHTS**				
Operating Width (Standard)	14 ft. 10 in			n. (5.36 m) with swivel hitch
Operating Length	Flail: 17 ft. 8 in. (5.4 m)*** Roll: 17 ft. 2 in. (5.23 m)***		Flail: 17 ft. 8 in. (5.4 m)*** Roll: 15 ft. 7 in. (4.75 m)***	
Operating Height		4 ft. 5 in. (		
Transport Length		Flail: 18 ft. 1 in. (5.5 m)*** R	coll: 17 ft. 7 in. (5.36 m)***	
Transport Width	9 ft. 11 in	. (3.02 m)	11 ft. 3	n. (3.42 m)
Transport Height	5 ft. 8 in.	(1.73 m)	5 ft. 3	n. (1.6 m)
Transport Speed (mph/kph)	18 mph (32)	19 mph (32)	20 m	ph (32)
Ground Clearance When Fully Raised		32 mm)		n) Roll: 18 in. (457 mm)
Operating Weight	Flail: 3,690 lb. (1 674 kg)*** Roll: 3,740 lb. (1 697 kg)***		Flail: 4,100 lb. (1864 kg)*** Roll: 4,160 lb. (1891 kg)***	
	9.5L×14L 6PR			

52 \*Rear curtain down for all height and length measurements on machines with flail. Subtract 2 in. (50.8mm) for flail curtain up. Windrow shields fully open for length in both positions. \*\*Weights with rubber conditioning rolls. Add 100 lb. (45 kg) for steel rolls \*\*\*Weights & dimensions are with standard drawbar hitch. Add 150 lb. (68 kg) & 2 ft. (0.6m) for swivel hitches.

# **CENTER-PIVOT DISC MOWER CONDITIONERS**

MODEL	DC105	DC125	DC135 (ROLL)	DC135 (FLAIL)	DC165 (ROLL)		
CUTTERBAR							
Cutting Width	10 ft. 1 in. (3 072 mm)	11 ft. 7 in. (3 537)		n. (4.0 m)	192 in. (4.9 m)		
Cutting Height		0.79–2.7 in. (20–69 mm)					
Cutting Height w/ Optional High-Stubble Shoes			3.1-5.5 in. (79-140 mm)				
Cutterbar			Modular				
Number of Discs/Knives	6 / 2	7 / 2		8/2	10/2		
Disc Speed at 1,000 PTO			2,250 RPM^				
Module Protection			Shock hub system				
Cutterbar Tilt Angle			2-10°				
Cutterbar Tilt System			4-position hydraulic cylinder				
Cutterbar Shear Protection		Si	tandard–frangible splines in disc drive	hub			
CROP CONDITIONING							
Cutterbar Flotation			Vertical and lateral, adjustable spring	S			
Туре	Chevron intermeshing molded rubber	Chevron intermeshing m	olded rubber or steel rolls	Flail rotor w/ 120 tapered flails	Chevron intermeshing molded rubber or steel rolls		
Length / Diameter	90 in. (2286 mm) / 10.4 in. (264 mm)	102 in. (2591 mm)/10.4 in. (264 mm)		125 in. (3 175 mm) / 10.4 in. (264 mm)			
Diameter		2×10.4 in. (264 mm) rolls		1×22 in. (560 mm) flail rotor	2×10.4 in. (264 mm) rolls		
Roll Drive		4 HB V-belt & enclosed gears		4 HB V-belt	4 HB V-belt & enclosed gears		
Roll Speed	640/750 RPM	750/6	40 RPM	1,042/752 RPM	750/640 RPM		
Roll Tension Adjustment		Single crank		N/A	Single crank		
Conditioner Gap Adjustment	Single crank adjust	tment of rotor hood	Drawbolt stop, each end	Single crank adjustment of rotor hood	Drawbolt stop, each end		
Swath Width	6 ft. (1.8 m)	7 ft. (2.1 m)	10 ft. (3 m)	11 ft. (3.4 m)	12 ft. (3.7 m)		
Windrow Width			3-8 ft. (0.9-2.4 m)				
DRIVELINE			· · ·				
Input Speed	540 RPM or 1,000 RPM	540 RPM or 1.000 RPM 1.000 RPM					
Driveline Protection		Slip clutch	and overrunning clutch assembly @ rea	r of PTO shaft			
HITCH OPTIONS							
Hitch Options			Drawbar swivel or 2-pt. swivel				
TRACTOR REQUIREMENTS							
Minimum PTO HP Required	80	85		90	100		
PTO Shaft Spline/Size Requirements	6-spline/1 3/8 or 21-spline/1 3/8		21-sp	line/13/8			
Hydraulic Remotes Required			2				
Minimum Relief Pressure			1,500 psi (103 bar)				
Drawbar/Swivel Hitch-Drawbar/Swivel Hitch- 2-pt.		A	SAE Cat. 2 or 3 drawbar or Cat. 3 3-pt. I	nitch			
Electrical	7-pin electrical connector for transport lights						
DIMENSIONS* & WEIGHTS**							
Operating Length	23 ft. 7 in. (7.2 m) w/ 2-pt. hitch; 22 ft. 8 in. (6.9 m) w/ drawbar hitch	27 ft. 5 in. (8.	4 m) w/ 2-pt. hitch; 26 ft. 5 in. (8.1 m) v	v/ drawbar hitch	32 ft. (9.7 m) w/ 2-pt. hitch; 31 ft. (9.4 m) w/ drawbar hitch		
Operating Height	6 ft. 7 in (2.0 m)						
Transport Length		2pt swivel hitch	27 ft. 5 in. (8.4m) drawbar swivel hitch	26 ft. 5 in. (8.1m)			
Transport Width	10 ft. 1 in. (3 072 mm)	11 ft. 7 in. (3 537 mm)	13 ft. 4	in. (4.1 m)	16 ft. 7 in. (5.1 m)		
Transport Height			7 ft. 5 in. (2.26 m)				
Transport Speed (mph/kph)			20 mph (32)				
Ground Clearance When Fully Raised			16.2 in. (411 mm)				
Operating Weight	Flail: 5,660 lb. (2 567 kg) /	Flail: 5,760 lb. (2613 kg) /		g); Roll: 6,255 lb. (2837 kg)	Flail: N/A; Roll: 6,980 lb. (3 166 kg)		
Operating weight	Roll: 5,760 lb. (2613 kg)	Roll: 5,880 lb. (2667 kg)	Fidil: 0,147 ID. (2700 K)	5/, NOII. 0,200 ID. (2007 Ng)	1 Idil. 14/1, 1011. 0,300 Ib. (0 100 Kg/		

\*Flail curtain is down for all height and length measurements. Length with flail curtain up should be reduced by 6 in. (152 mm). Height with flail curtain up should be increased by 11 in. (279 mm). Windrow shields fully open for length in both transport and operating positions. \*\*Weights shown with rubber conditioning rolls. For weight w/steel conditioning rolls add 100 lb. (45 kg).

# SICKLE MOWER CONDITIONER

MODEL	SC101 W/ 14 FT. HEADER	SC101 W/ 16 FT. HEADER	SC101 W/ 18 FT. HEADER
CROP DISCHARGE			
Swath Width		96 in. (2 438 mm)	
Windrow Width		38-60 in. (965-1524 mm)	
Adjustments	Swath gate adjusted lowered provides 96 ir	n. swath. Swath gate raised allows adjustable windrow shields to produ	ce windrow widths between 38 in. and 60 in.
TRACTOR REQUIREMENTS			
Minimum PTO HP Required		60	
Hydraulic Remotes Required		2	
Relief Pressure		1,750 psi (121 bar)	
Minimum Drawbar		Category 2	
7-pin Electrical Connector		Required for lighting	
Hitch Type		Swivel ball in standard hitch extension w/ clevis on implement tongue	
HYDRAULICS			
Swing Circuit		Double-acting, 3 in. (76.2 mm) bore $ imes$ 19 in. (482.6 mm) stroke	
Raise/Lower Circuit	Sir	gle-acting, Master/Slave, 2.5 in. (63.5 mm) bore $ imes$ 10 in. (254 mm) st	roke
Tilt Circuit		Single-acting, 2 in. (50.8 mm) bore $\times$ 10 in. (254 mm) stroke	
HYDROSTATIC HEADER DRIVE SYSTEM			
Pump Drive Speed		1,000 RPM only	
Pump Type		Fixed displacement, gear-type, w/ thrust bearing on input shaft	
Pump Drive		Telescoping PTO, category 3 w/ standard u-joints	
Pump Mount	Swivel mounted on 1.7	5 in. (44.5 mm) composite non-greaseable bushing w/ steering link att	ached to hitch extension
Flow @ Rated Speed		29 gpm (110 lpm)	
Relief Valve Setting		3,300 psi (228 bar)	
Motor Type		Fixed displacement, gear-type	
Reservoir Capacity		28 gal. (105 l)	
OPERATING SPEEDS			
Field		0-8 mph (0-13 kph)	
Transport		20 mph (32 kph)	
SAFETY FEATURES			
Lighting		Brake/Flasher/Turn signal lights-Standard	
Transport Swing Lock	Standa	rd mechanical stop w/ spring-loaded locking pin to facilitate ease of a	ctuation
Transport Lift Lock		Standard mechanical lift cylinder stops	
Safety Chain		Standard	
DIMENSIONS & WEIGHTS			
Transport/Overall Width (Defined by Header Width)	16 ft. 3 in. (4.95 m)	18 ft. 3 in. (5.56 m)	20 ft. 3 in. (6.17 m)
Overall Length	25 ft. 11 i	n. (7.90 m)	29 ft. 7 in. (9.02 m)
Operating Position		73 in. (1 854 mm)	
Transport Position		80 in. (2032 mm)	
Track Width		152 in. (3861 mm)	
Ground Clearance to Guard Tips		25 in. (635 mm)	
Tires: Size, Ply Rating and Type		31  imes 13.50-15, 8 ply, 11, agricultural implement rib tire	
Tires: Inflation Pressure		30 psi (2.07 bar)	
Operating: Less Header	3,062 lb. (1 389 kg)	3,094 lb. (1 403 kg)	3,208 lb. (1 455 kg)
Operating: Header w/ Steel Rolls	7,062 lb. (3 203 kg)	7,314 lb. (3 317 kg)	7,978 lb. (3 619 kg)
		, . <b>o</b> .	, , <del>,</del> ,

# SMALL SQUARE BALERS

<table-container>BaskadonIt wisk in Kösk varsamLangthGCCCCCCCCCCCCCCCCCCCCCCCCCCCCCCCCCCCC</table-container>	MODEL	SB531	SB541	SB541C			
tank tank<	BALE SIZE						
Description         Image: Control Stat. / Open and Control Stat. / My canale density add/ Handace den	Cross Section		14×18 in. (356×457 mm)				
PRCVPWith hisele6 5 in. 16 51 mm)With hisele6 5 in. 16 51 mm)With hisele7 8 in. 10 mmMith hisele10 mmBins10 mmThe face8 mmBins6 mmStates of tank6 mmPotectonV bell ta dain, with "last-motion" read driveFEUERV bell ta dain, with "last-motion" read driveStates of tank6 mmPotecton8 mmPotecton8 mmPotecton8 mmPotecton8 mmPotecton8 mmPotecton9 mmPo	Length		12 to 52 in. (305 to 1 321 mm)				
Nith Iside6 Isin (1851 mm)7 Sin (1853 mm)With an Faura0 70 in (1778 mm)80 in	Density Control (Std. / Opt.)		Adj. spring loaded tension rails/Hydraulic density adj.				
With on FlareMonite or Yole (1, 1778 mm)Sole (1, 278 mm)Sole (1, 278 mm)Number of Yole (1, 178 mm)IIINumber of Yole (1, 178 mm)IIINamber of Yole (1, 178 mm)IIINamber of Yole (1, 178 mm)IIIProtectionIIIIProtectionIIIIProtectionIIIIIProtectionIIIIIProtectionIIIIIIProtectionII <t< td=""><td>PICKUP</td><td></td><td></td><td></td></t<>	PICKUP						
Number of leads110IThe BarsSix tool barsSix tool barsPretectionV-tool to chain, with "lost-motion" cell driveFEEDER <td>Width Inside</td> <td>65 in. (1651 mm)</td> <td>75 in. (</td> <td>1905 mm)</td>	Width Inside	65 in. (1651 mm)	75 in. (	1905 mm)			
The BarsFive tooth barsSix tooth barsProtection	Width on Flare	70 in. (1778 mm)	80 in. (	2032 mm)			
Protection         V-bet to chain, with "tost-metion" real drive           FREDER           Type         GetArrise         Redary feeder with packer           Opening         GetArrise         Stasse, in, (bl 262 a, n)           Opening         GetArrise         Stasse, in, (bl 262 a, n)           Stasse Langth         GetArrise         Stasse, in, (bl 262 a, n)           Stasse Langth         GetArrise         Stasse, in, (bl 262 a, n)           Stasse Langth         GetArrise         Stasse, in, (bl 262 a, n)           Stasse Langth         GetArrise         Stasse, in, (bl 262 a, n)           Stasse Langth         GetArrise         Stasse, in, (bl 262 a, n)           Stasse Langth         GetArrise         Stasse, in, (bl 262 a, n)           Stasse Langth         GetArrise         Stasse, in, (bl 262 a, n)           Stasse Langth         GetArrise         Stasse, in, (bl 262 a, n)           Stasse Langth         GetArrise         Stasse, in, (bl 262 a, n)         Malkater           Opening         GetArrise         Stasse Langth         Malkater           Stasse Langth         GetArrise         Stasse Langth         Stasse Langth         Stasse Langth           Probability         GetArrise         Stasse Langth         GetArrise         Stasse Langt	Number of Teeth	110		156			
FEGERProjectRetary feeder with packerOpeningCRetary feeder with packerPLUNGER228 sq. in. (D.182 sq. m.)PLUNGERS sqmSpeedC3 sqmStock lengthC3 sqmStock lengthCS sqmTYIE MECHANISMMatter to twisterHD honterDrive MechanismCS sqmOpeningG bails /NAB bails /A colsOpeningG bails /NAB bails /A colsOpeningG bails /NAB bails /A colsMatterSS sqmProderlowCS sqmProderlowCS sqmProderlowS stock sqmS stock sqmProderlowS sqmS stock sqmProderlowS sqmS stock sqmProderlowS stock sqmS stock sqmProderlowS stock sqmS stock sqmProderlowS stock sqmS stock sqmProderlowS sqmS stock sqmProderlowS stock sqmS stock sqmProderlowS sqmS sqmProderlowS sqmS sqmProderlowS sqmS sqm	Tine Bars	Five tooth bars	Six to	both bars			
TypeIndexter Constraint of the set of the	Protection		V-belt to chain, with "lost-motion" reel drive				
OpeningIdentify 283 sq. in. (0.182 sq. m)PLUNGERSpeed	FEEDER						
PLINGERSpeed	Туре		Rotary feeder with packer				
Speed93 spmStroke LengthI30 in. (762 mm)TYIEN MECHANISMTYIEN MECHANISMTypeIIDrive MechanismIIIIIIIIIIIIIIIIIIIIIIIIIIIIIIIIII	Opening		283 sq. in. (0.182 sq. m)				
Style LengthImage: Style LengthStyle LengthTYING MECHANISMTypeMink knotterTypeMink knotterDrive MechanismGear and shaftDrive MechanismGear and shaftColspan="2">Shar boltCalspan="2">Colspan="2">Shar boltDrive MechanismShar bolt Stil Sight, A colls Stil Sight, MA Still St	PLUNGER						
TYING MECHANISMTypeNine knotterKnotter or twisterHD knotterDive MechanismCear and shaftDretetionCear and shaftCapacity (Twine/Wire)Choose and shafts/A collsShear boltCapacity (Twine/Wire)Choose and shafts/A collsShear boltMAIN DETETCear and shafts/A collsShear boltProtectionChoose and shafts/A collsShear boltMark DETETCear and shafts/A collsShear boltProtectionCear and shafts/A collsShear boltProtectionCear and shafts/A collsShear boltProtectionCear and shafts/A collsShear boltProtectionCear and shafts/A colls on the shear boltShear bolt, ore running and slip clutchesProtectionCear and shaft on the shear bolt, over running and slip clutchesShear bolt, over running and slip clutchesProtectionCear and shear bolt, over running and slip clutchesShear bolt, over running and slip clutchesTextCOR REQUIREMENTSCear and shear bolt, over running and slip clutchesShear bolt, over running and slip clutchesDirection S & WEIGHTSCear and shear bolt, over running and slip clutchesShear bolt, over running and slip clutchesDirection S & WEIGHTSCear and shear bolt, over running and slip clutchesShear bolt, over running and slip clutchesDirection S & WEIGHTSCear and shear bolt, over running and slip clutchesShear bolt, over running and slip clutchesTime If MightCear and shear bolt, over running and slip clutchesShear bolt, over running and slip clutches<	Speed		93 spm				
TypeTwine knotterKnotter or twisterHD knotterDrive MechanismGGear and shaftProtectionGShear boltCapacity (Twine /Wire)GB balls / V.AO G balls / V.AGB balls / V.AMAIN DRUE	Stroke Length		30 in. (762 mm)				
ProtectionGear and shaftProtectionGear and shaftCapacity (Wine/Wire)G balls/N/AShear boltCapacity (Wine/Wire)G balls/N/AS balls/A coilsS balls/N/A <b>MAIN DRVE</b>	TYING MECHANISM		<u>.</u>				
Protection         Shear bolt           Protection         G balls/N/A         S balls/4 coils         S balls/N/A           Capacity (Twine/Wire)         G balls/N/A         S balls/4 coils         S balls/N/A           MAN DRIVE          S balls/N/A         S balls/N/A           Flywheel Diameter         G         S constraints         S constraints           Flywheel Diameter         G         S constraints         S constraints           Flywheel Weight         G         S constraints         S constraints           PTO Driveline         G         S constraints         S constraints           Protection         S constraints         S constraints         S constraints           Garbox         Heat treated, steel alloy hypoid gears run in oil         S constraints           TactOCAR EQUIREMENTS         Item treated, steel alloy hypoid gears run in oil         S constraints           DIMENSIONS & WEIGHTS         S constraints         S constraints         S constraints           Tires Left / Right         S constraints         S constraints         S constraints           Tires Keight         S constraints         S constraints         S constraints           Tires Keight         S constraints         S constraints         S constraints	Туре	Twine knotter	Knotter or twister	HD knotter			
Capacity (Twine/Wire)6 balls/N/A8 balls/4 coils8 balls/A coilsGapacity (Twine/Wire)6 balls/N/A8 balls/A coils8 balls/N/AMAIN DRIVEFlywheel Diameter22 in. (559 mm)Flywheel Weight0248 lb. (112 kg)PTO Driveline0Std: 3 joint, category 6, with Power-Pivot bearingProtection0Std: 3 joint, category 6, with Power-Pivot bearingGearbox0Std: 3 joint, category 6, with Power-Pivot bearingTotter1Std: 3 joint, category 6, with Power-Pivot bearingTirs Left/Right3,400 lb. (1542 kg)3,715 l	Drive Mechanism		Gear and shaft				
MAN DRIVEFlywheel Diameter22 in. (559 mm)Flywheel WeightC48 lb. (112 kg)PTO DrivelineC48 lb. (112 kg)ProtectionC543 joint, category 6, with Power-Pivot bearingGearboxShear bolt, overrunning and Slip clutchesGearboxC48 lb. (12 kg)TACTOR REQUIREMENTSHeat treated, steel alloy hypoid gears run in oilDIMINUM PTO HP Required62DIMENSIONS & WEIGHTS14L×16.1, 6PR/11×14, 6PRTires Left/Right3,400 lb. (1542 kg)Tire Weight3,400 lb. (1787 kg)Start Sing Sing Sing Sing Sing Sing Sing Sing	Protection		Shear bolt				
Fywheel Diameter22 in. (559 mm)Fywheel WeightCP10 DrivelineC48 lb. (112 kg)P10 DrivelineCProtectionCGearboxShear bolt, overrunning and slip clutchesGearboxCHeat treated, steel alloy hypoid gears run noilTACTOR REQUIREMENTSMinimum P10 HP RequiredC62OTes Left/RightSter Strip KinghtS1x13:50-15, 6PRSter Strip Kinght3,400 lb. (1542 kg)Strip KinghtS,115 lb. (1685 kg)Ster WeightS,400 lb. (1787 kg)	Capacity (Twine/Wire)	6 balls/N/A	8 balls/4 coils	8 balls/N/A			
Flywhel Weight248 lb. (112 kg)PTO Driveline $248 lb. (112 kg)$ PTO Driveline $Std. 3$ joint, category 6, with Power-Pivot bearingProtection $Std. 3$ joint, category 6, with Power-Pivot bearingGearbox $Std. 3$ joint, category 6, with Power-Pivot bearingGearbox $Std. 3$ joint, category 6, with Power-Pivot bearingTRACTOR REQUIREMENTSHeat treated, steel alloy hypoid gears run in oilMinimum PTO HP Required $62$ $5$ DIMENSIONS & WEIGHTS $52$ Tres Left / Right $31 \times 13.50 - 15.6 PR$ $144 \times 16.1.6 PR / 11 \times 14.6 PRTires Weight3,400 lb. (1542 kg)3,715 lb. (1685 kg)3,940 lb. (1787 kg)$	MAIN DRIVE						
PTO DrivelineStd: 3 joint, category 6, with Power-Pivot bearingProtectionShear bolt, overrunning and slip clutchesGearboxHeat treated, steel alloy hypoid gears run in oilTRACTOR REQUIREMENTSMinimum PTO HP Required62Offer Steer Steel Ste	Flywheel Diameter		22 in. (559 mm)				
Protection     Shear bolt, overrunning and slip clutches       Gearbox     Heat treated, steel alloy hypoid gears run in oil       TRACTOR REQUIREMENTS     Heat treated, steel alloy hypoid gears run in oil       Minimum PTO HP Required     62       DIMENSIONS & WEIGHTS     5       Tires Left/Right     31 × 13.50 - 15, 6PR / 27 × 9.50 - 15, 6PR       Tires Left/Right     3,400 lb. (1542 kg)       3,400 lb. (1542 kg)     3,715 lb. (1685 kg)	Flywheel Weight		248 lb. (112 kg)				
Gearbox       Heat treated, steel alloy hypoid gears run in oil         TRACTOR REQUIREMENTS       Treated, steel alloy hypoid gears run in oil         Minimum PTO HP Required       62         DIMENSIONS & WEIGHTS         Tires Left/Right       31×13.50-15, 6PR         Streated, Steel alloy hypoid gears run in oil       Tres Left/Right         Tires Left/Right       Streated, Steel alloy hypoid gears run in oil         Tires Left/Right       Streated, Steel alloy hypoid gears run in oil         Tires Left/Right       Streated, Steel alloy hypoid gears run in oil         Tires Left/Right       Streated, Steel alloy hypoid gears run in oil         Tires Left/Right       Streated, Steel alloy hypoid gears run in oil         Tires Left/Right       Streated, Steel alloy hypoid gears run in oil         Streated, Steel alloy hypoid gears run in oil       Streated, Steel alloy hypoid gears run in oil	PTO Driveline		Std: 3 joint, category 6, with Power-Pivot bearing				
TRACTOR REQUIREMENTS           Minimum PTO HP Required         62         75           DIMENSIONS & WEIGHTS         14L×16.1, 6PR/11×14, 6PR           Tires Left/Right         31×13.50-15, 6PR/27×9.50-15, 6PR         14L×16.1, 6PR/11×14, 6PR           Twine Tie Weight         3,400 lb. (1542 kg)         3,715 lb. (1685 kg)         3,940 lb. (1787 kg)	Protection		Shear bolt, overrunning and slip clutches				
Minimum PTO HP Required         62         7           DIMENSIONS & WEIGHTS         14L×16.1, 6PR/11×14, 6PR           Tires Left/Right         3,400 lb. (1542 kg)         3,715 lb. (1685 kg)         3,940 lb. (1787 kg)	Gearbox		Heat treated, steel alloy hypoid gears run in oil				
DIMENSIONS & WEIGHTS           Tires Left/Right         31×13.50-15, 6PR/27×9.50-15, 6PR         14L×16.1, 6PR/11×14, 6PR           Twine Tie Weight         3,400 lb. (1542 kg)         3,715 lb. (1685 kg)         3,940 lb. (1787 kg)	TRACTOR REQUIREMENTS						
Tires Left/Right         31×13.50-15, 6PR/27×9.50-15, 6PR         14L×16.1, 6PR/11×14, 6PR           Twine Tie Weight         3,400 lb. (1542 kg)         3,715 lb. (1685 kg)         3,940 lb. (1787 kg)	Minimum PTO HP Required	62		75			
Twine Tie Weight         3,400 lb. (1542 kg)         3,715 lb. (1685 kg)         3,940 lb. (1787 kg)	DIMENSIONS & WEIGHTS						
	Tires Left/Right	31×13.50-15, 6PF	R/27×9.50-15, 6PR	14L×16.1 , 6PR/11×14, 6PR			
Wire Tie Weight N/A 3,851 lb. (1747 kg) N/A	Twine Tie Weight	3,400 lb. (1542 kg)	3,715 lb. (1685 kg)	3,940 lb. (1787 kg)			
	Wire Tie Weight	N/A	3,851 lb. (1747 kg)	N/A			

# **ROUND BALERS**

MODEL	RB456A STANDARD	RB455 HAY	RB455 SILAGE	<b>RB455 ROTOR CUTTER</b>	<b>RB455 ROTOR FEEDER</b>	
BALE SIZE						
Diameter			36-60 in. (915-1524 mm)			
Width			46.5 in. (1 182 mm)			
Veight	Up to 1,000 lb. (454 kg)	400-1,200 lb. (181-544 kg)		400-1,800 lb. (181-816 kg)		
ensity Pressure Control	1 si	oring & 1 cylinder; No option for in-cab cont	rol	1 spring & 1 cylinder;	In-cab control standard	
n-Cab Density System	N/A	Opti	onal	Sta	indard	
PICKUP						
Standard Width, Tine to Tine	44.6 in. (1 133 mm)	71 in. (18	300 mm)	82 in. (2 070 mm)	71 in. (1 800 mm)	
іскир Туре	Direct feed	Oversho	t feeder	Under	shot rotor	
ickup Protection	Breakaway chain	Radial pi	n clutch	Radial	pin clutch	
auge Wheels (Std./Opt.)	Single wheel on left, optional wheel on right	No-tools adjust	able/No option	Fixed /	Castering	
ine Bars	4 bi		5 bar		lid bars	
/idth, Tine to Tine	44.7 in (113 cm)	71 in. (180 cm)	72 in. (180 cm)		. (207 cm)	
lidth, Flare to Flare	68 in. (174 cm)	79 in. (202 com)	80 in. (202 cm)		228.4 cm)	
ine Spacing		(	2.6 in. (7 cm)			
umber of Tines	72 steel coil tine	112 steel coil tine	140 rubber-mounted	160 rubb	er-mounted	
leel Diameter	12.4 in (31.5 cm)	12 (30.5 cm)	13 (30.5 cm)		. (31.5 cm)	
ELTS	12.4 m (01.0 cm)	12 (50.3 60)	10 (00.0 000)	12.5 11	. (01.0 011)	
/pe (Std. / Opt.)	Standard-laced	Premium-laced/Endless		Endless		
lumber of Belts	5	Fremuli-lacea/Endicas		6		
lidth	3		7 in. (178 mm)	0		
ength			343 in. (8712 mm)			
VRAPPING SYSTEM			545 III. (6712 IIIII)			
let & Twine			Yes			
wine Only	Yes	N/A				
let Only	No option	Yes				
wine Application	Single twine arm w/ dual twine tubes			vine arms		
wine Control			Automatic w/ electric driver			
wine Box Capacity	4 active balls			balls		
let System			Front feeding net wrap system	50115		
let Control			Automatic w/ electric driver			
let Wrap Capacity	1 active roll			2 rolls in storage		
BALE RAMP	1 active foli					
ype			Spring-loaded			
RACTOR REQUIREMENTS			Spring-loaded			
linimum PTO HP Required	40	60	65	100	85	
TO Speed	540	540/1,000	540		/1,000	
TO Protection	Shear bolt	Cut-out			ut clutch	
lydraulic Remote Required	1 to 2	2		2-4	2-3	
IMENSIONS & WEIGHTS*					2-5	
verall Width	85 in. (2162 mm)	99 in. (2	515 mm)	120 in. (3 048 mm)	99 in. (2 515 mm)	
verall Length (Tailgate Closed)	163 in. (2 102 mm)	55 III. (Z		4445 mm)	33 III. (Z 313 IIIIII)	
	100 in. (2 534 mm)	105 in. (2		1	(2845 mm)	
Iverall Height (Tailgate Closed)	100 m. (2 534 mm) 146 in. (3 709 mm)	105 III. (2 153 in. (3			(4 089 mm)	
verall Height (Tailgate Open) /eight				7,851 lb. (3 561 kg)	7,498 lb. (3 401 kg)	
tandard Baler Tire Size	3,460 lb. (1 569 kg)	6,790 lb. (		1SL 10 PR	7,430 ID. (3401 Kg)	
	11L×14, 6 ply					
ptional Baler Tire Size	31×13.5-15		31×13.	5–15 8 PR		

# **ROUND BALERS**

MODEL	RB465 HAY	RB465 SILAGE	<b>RB465 ROTOR CUTTER</b>	<b>RB465 ROTOR FEEDER</b>	<b>RB565 PREMIUM BALER</b>	RB565 PREMIUM HD	
BALE SIZE							
Diameter	36-72 in. (93	4-1829 mm)	36-70 in. (914	4—1778 mm)	36-72 in. (914		
Vidth			(1 181 mm)		61.5 in. (1		
Veight		400-2,200	lb. (181–998 kg)		500-2,500 lb.	(227–1134 kg)	
Density Pressure Control		2 springs & 1 cylinder	r; In-cab control standard		2 springs & 2 cylinders	; In-cab control opt.	
n-Cab Density System		Sta	andard		Optio	nal	
PICKUP							
Standard Width, Tine to Tine	71 in. (1	800 mm)	82 in. (2 070 mm)	71 in. (1800 mm)	82 in. (2 0	70 mm)	
іскир Туре	Oversh	ot feeder	Undersh	ot rotor	Overshot	feeder	
ickup Protection	Radial p	in clutch	Radial pi	n clutch	Radial pir	1 clutch	
Gauge Wheels (Std./Opt.)	No-tools adjus	table/No option	Castering/	No option	No-tools adjusta	ble/Castering	
ine Bars	4 bars		·	5 solid bars			
/idth, Tine to Tine	71 in. (180 cm)			81.5 in. (207 cm)			
/idth, Flare to Flare	79 in. (202 cm)			90 in. (228.4 cm)			
ine Spacing			2.6 in. (	(7 cm)			
lumber of Tines	112 Steel coil tine			160 rubber-mounted			
eel Diameter	12 in. (30.5 cm)			12.5 in. (31.5 cm)			
ELTS							
ype (Std./Opt.)	Premium laced/Endless		Endless		Premium-laced/Endless	Endless	
lumber of Belts		1	6		8		
/idth			7 in. (17	'8 mm)			
ength			421 in. (10				
VRAPPING SYSTEM							
let & Twine			Ye	S			
wine Only	N/A						
let Only		Yes					
wine Application		· · · · · · · · · · · · · · · · · · ·					
wine Control		Dual twine arms Automatic with electric drive					
wine Box Capacity			6 ba				
Vet System			Front feeding ne				
let Control			Automatic with				
let Wrap Capacity			1 active roll + 2				
BALE RAMP				Turis in storage			
ype (Std./Opt.)			Spring-loaded	d / Hydraulic			
RACTOR REQUIREMENTS			Spring-loaded				
Iinimum PTO HP Required	70	75	105	90	85		
TO Speed	540 / 1,000	540	105		/ 1,000		
TO Protection	01071,000	010	Cut-out		-,		
lydraulic Remote Required		2	2-4	2-3	2		
IMENSIONS & WEIGHTS*		<u>-</u>	L-7	2 -0			
verall Width	99 in <i>11</i>	515 mm)	120 in. (3 048 mm)^	113 in. (2870 mm)^	128 in. (3 251 mm)^	128.5 in. (326.3 cm)^	
verall Length (Tailgate Closed)	55 III. (Z	010 mm/	189 in. (4801 mm)^	110 III. (20/0 IIIII)	120 m. (0201 mm)	188.6 in. (479 cm)^	
verall Height (Tailgate Closed)	11/ in //	2896 mm)	120 in. (30	/18 mm)^	114 in. (2896 mm)^	122.2 in. (310.3 cm)^	
verall Height (Tailgate Open)		242 mm)	173 in. (43		167 in. (4 242 mm)^	178.7 in. (454 cm)^	
leight		(3 300 kg)	8,322 lb. (3775 kg)^	7,970 lb. (3 615 kg)^	7,785 lb. (3 531 kg)^	7,450 lb. (3 379 kg)^	
tandard Baler Tire Size	7,270 ID.	(0.000 Ng)	8,322 ID. (3775 Kg)/* 18L–16.15		1,103 ID. (5 351 Kg)"	1,400 IN. (0010 KB),,	
	01 51 - 10 1 10 55	ar 0110 E 1E 0 PD	10L-10.13		10.1.10.00		
Optional Baler Tire Size	21.5L×16.1 10 PR	or 31×13.5–15 8 PR		21.5L×	16.1 10 PR		

# **ROUND BALERS**

MODEL	RB456 HD PRO			RB466 HD PRO		
POWER						
Туре	Rotor Feeder	Rotor Cutter	Rotor Feeder	Rotor Cutter		
BALE DIMENSIONS						
Diameter (Minimum/Maximum)	36-65 in.	(90-165 cm)		6-75 in. (90-190 cm)		
Width		47.25 in. (1	20 cm)			
TRACTOR REQUIREMENTS						
Minimum PTO Power (HP)	100	120	100	120		
PTO Speed		1,000	)			
Hydraulic Remotes Required		2				
Main Drive		T Drive split	gearbox			
Protection		Cut-out c	lutch			
PICK-UP						
Standard Working Width		90 in. (2.	3 m)			
Outside Width Tine-to-Tine		82 in. (2.07 m) 82 in. (2.0				
Five Tine Bar Pick-Up with Rubber Tines		Standa				
Roller Windguard		Standa				
Flotation		Double adjusta				
Pick Up Protection		Radial pin				
No Tools Adjust Pickup Gauge Wheels		Standa				
No Tools Adjust Castering Pickup Gauge Wheels		Optio				
Gauge Wheels (15/6.00 - 6)						
Feeding System	Standard Rotor diameter – 20.5 in (520 mm)					
Active Drop Floor						
Knives Options	Standard					
	-	3.25 in. (83 mm)/1.6 in. (41 mm)	-	3.25 in. (83 mm) / 1.6 in. (41 mm)		
Theoretical Cut Length			-			
Knife Activation, In - Out	—	Hydraulic	-	Hydraulic		
BALE FORMATION						
Туре	Combination of rolls and belts					
Formation Rolls	2					
Belts		Four 10.4 in. (273				
Double Belt Drive		Standa				
Bale Shape Indicators		Standa				
Net Capacity	Once active plus two in storage					
BALE DENSITY SYSTEM						
Dual Density System		Standa				
Density Control	In-cab control through monitor					
BALER ELECTRONICS						
Isobus Connection Ready		Standa	rd			
Pro 700 Monitor		Optio	n			
Baler Automation System	Active with unlock code					
Moisture Sensor		Optio				
Maximum Traveling Speeds		32 mph (5				
Bale Ramp		Sprin				
BALER DIMENSIONS	· · · · · · · · · · · · · · · · · · ·		-			
Length	192 in	. (4.87 m)		202 in. (5.12 m)		
Width on 500/55-20 Tires		108 in. (2.	74 m)			
Width on 620/40-22.5 Tires		115 in. (2.				
math on 020/10 22.0 1100	115 111. (2.31 111/					

# FORAGE EQUIPMENT

MODEL	FHX300 FORAGE CHOPPER			
Number / Type of Knives	12 single edge hardened steel			
Cutterhead, Type/Speed	Cylinder, 848 RPM			
Cutterhead, Diameter	21 in. (533.4 mm)			
Throat Opening	24 3/8 × 6 5/8 in. (619 × 167 mm)			
Shearbar	Quick adjust, reversible, hard-faced on vertical and horizontal surfaces			
Length of Cut	3/16 to 1 1/2 in. (5 to 37 mm)			
Blower Speed	1,000 RPM			
Recommended Max. Tractor HP	300 HP (224 kW)			
Minimum PTO HP Required	180 HP (134.2 kW)			
Knife Sharpener	3 in. (76.2 mm) manual, built-in			
Recutter Screens	5 sizes available			
Vertical Wheel Adjustment	6 in. (152 mm), 3 positions			
Weight	5,130 lb. (2325 kg)			
Length	21 ft. 6 in. (6.5 m)			
Height with Standard Spout	11 ft. 2 in. (3.4 m)			
Width	10 ft. 8 in. (3.3 m)			
Tire Size, Tandem Axle	11L x 15-15 6PR			

MODEL	HDX3R CORN HEADER
Number of Rows	3
Row Spacing	28 to 32 in. (711 to 813 mm)
Drive Protection	Slip clutch
Type of Sickle	Rotary
Stalk Deflector	Standard
Power Divider	Standard (left and right)
Chain Size	#60 Roller chain
Overall Width	7 ft. 8 in. (2 337 mm)
Length	7 ft. 9 in. (2362 mm)
Height	4 ft. 5 in. (1 346 mm)
Weight	2,030 lb. (921 kg)

MODEL	HDX20P PICKUP HEADER
Tine Width	7 ft. 8 in. (2.33 m)
Pickup Width	8 ft. 2.5 in. (2.5 m)
Overall Width	9 ft. 9.5 in. (2.98 m)
Total Unit Width, w/ Roller & Gauge Wheels	144 Rubber Mtd.
Number of Tines	Chain/Gear Set
Pickup Drive	20 in. (508 mm)
Auger Outside Diameter	#80 Roller Chain
Auger Drive	Slip Clutch
Overload Protection	Fully Adjustable
Windguard	Standard (left and right)
Approximate Weight	1,200 lb. (544 kg)

### WHEEL RAKES

MODEL	WR102	WR102	WR102	WR201	WR201	WR302	WR302	WR302
FINGER WHEELS								
Number of Finger Wheels	8	10	12	8	10	12	14	16
Finger Wheel Diameter (Standard/Optional)	55 in. (1.4 m) 55 in. (1.4 m) / 60 in. (1.52m)					)		
Number of Teeth Per Wheel	40							
Finger Wheel Tine Diameter	9/32 in. (7 mm) 7 mm on 55 in. wheel/7.5 mm on 60 in.						in. wheel	
Finger Wheel Hub Bearing Type	Tapered roller-greaseable			Greaseable, heavy-duty tapered roller bearings				
Finger Wheel Spacing (Center to Center)	30.8 in. (782 mm)							
SPECIFICATIONS								
Transport Wheel Size & Quantity	Two 205/75-15			Four 205/75-15			Six 205/75-15	
Number of Raking Settings	8/10			12/14/16				
High Clearance Wheel Frame Design	Yes							
Horizontal Wheel Frame Transport Position	Yes			4 in.×4 in.		4 in.×6 in.		
Safety Tow Chain	Standard							
Maximum Operating Speed	9 mph (15 kph)			14 mph (22.5 kph)				
нітсн								
Hitch Type	Clevis							
TRACTOR REQUIREMENTS								
Minimum PTO HP Required	30		50		30		40	
Hydraulic Remotes Required	1 standard (2 standard if equipped with hydraul		aulic angle adjust)	2		2 standard (3 if equipped with hydraulic rear opening kit)		
DIMENSIONS & WEIGHTS								•
Overall Transport (Length/Width)	19 ft. (5.8 m) / 8 ft. 5 in. (2.6 m)     22 ft. (6.7 m) / 8 ft. 5 in. (2.6 m)     8 ft. 4 in. (2.55 m)							
Minimum Transport Height	6.07' (1.85 m) 6.40' (1.95 m)							
Width-Outside of Tires	8.36' (2.55 m)							
Working Width (Minimum/Maximum)	16 ft. 4 in. (5.0 m)/ 18 ft. (5.5 m)	19 ft. (5.8 m)/ 21 ft. (6.4 m)	21 ft. 8 in. (6.6 m)/ 24 ft. 6 in. (7.5 m)	17 ft. 5 in. (5.3 m)	20 ft. 4 in. ( 6.2 m)	25 ft. (7.6 m)	28 ft. 6 in. (8.7 m)	31 ft. (9.4 m)
Windrow Width (Minimum/Maximum)	3 ft. (0.9 m)/6 ft. 7 in. (2.0 m)				3-6 ft. (0.9-1.8 m)			
Operating Weight	1,675 lb. (760 kg)	1,875 lb. (850 kg)	2,115 lb. (960 kg)	2,425 lb. (1100 kg)	2,750 lb. (1 247 kg)	3,700 lb. (1 680 kg)	5,020 lb. (2280 kg)	5,285 lb. (2363 kg)
OPTIONAL EQUIPMENT								
Center Kicker Wheel	Optional							
Center Kicker Wheel Diameter	50 in. (1.26 m)							
Number of Teeth Per Wheel	40							
Center Kicker Wheel Tine Diameter	9/32 in. (7 mm)							
Center Kicker Wheel Lift Type	Hydraulic with lock-out							
Center Kicker Wheel Suspension	Spring							
Hydraulic Control of Windrow Width	Available							

SAFETY NEVER HURTSI<sup>®</sup> Always read the Operators Manual before operating any equipment. Inspect equipment before using it, and be sure it is operating properly. Follow the product safety signs, and use any safety features provided. CNH Industrial America LLC reserves the right to make improvements in design and changes in specifications at any time without notice and without incurring any obligation to install them on units previously sold. Specifications, descriptions and illustrative material herein are as accurate as known at time of publication, but are subject to change without notice. Availability of some models and equipment builds varies according to the country in which the equipment is used.

©2023 CNH Industrial America LLC. All rights reserved. Case IH is a trademark registered in the United States and many other countries, owned by or licensed to CNH Industrial N.V., its subsidiaries or affiliates. Any trademarks referred to herein, in association with goods and/or services of companies other than CNH Industrial America LLC, are the property of those respective companies. Printed in U.S.A. www.caseih.com CIH23020102

