CX18D



MINI EXCAVATORS D-Series



Engine 3TNV70 Engine power 12 kW - 16.1 hp Operating weight with canopy 1830 kg Operating weight with cab 1940 kg

SPECIFICATIONS CX18D

ENGINE

Туре	YANMAR 3TNV70 - STAGE 5
Max. Power (2.200 rpm) (kW / hp) 12 - 16.1
Displacement (cm ³)	854
Number of cylinders (n°)	
Cooling	Liquid
Consumption (I/h)	2.4
Alternator (V)	12 (40 A)
Battery V (Ah)	12 (65)

HYDRAULIC SYSTEM

Pump type	variable flow
Pump displacement (cm ³)	8 + 8 + 6.6
Pump capacity (I/min)	16 + 16 + 13.1
Max. circuit calibration pressure (bar)	220
Auxiliary system (max pressure):	
AUX 1 single or double effect (I/min)	29.1 - 205 bar
AUX 2 - optional (I/min)	13,1 - 205 bar
AUX 3 - optional (I/min)	16 - 220 bar

SLEWING & TRAVEL SPEED Travelling speed

navening speed	
(AUTO TWO SPEED) (km/h)	1 st : 0 ÷ 2.2 / 2 nd : 0 ÷ 4.1
Slew speed (rpm)	10.5

CONTROLS

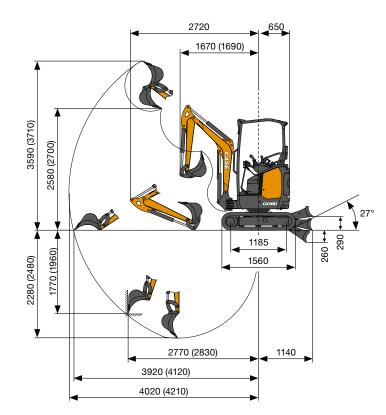
Boom, dipper stick,	
bucket and turret swing	2 pilot joysticks
Track movements	
(included counter rotation)	2 mechanical levers
Dozer blade	pilot lever
Auxiliary system AUX 1	
(single or double effect)	right pedal
Boom swing	left pedal

WEIGHTS

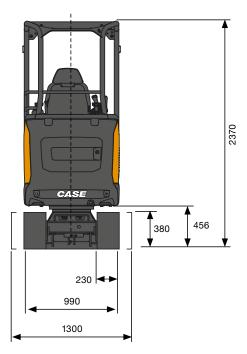
Transport weight with canopy* (kg)	1720
Transport weight with cab* (kg)	1830
Operating weight with canopy* ISO 6016 (kg)	1830
Operating weight with cab* ISO 6016 (kg)	1940
*with rubber tracks	

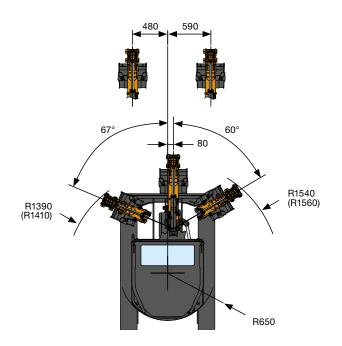
CIRCUIT AND COMPONENT CAPACITIES

Fuel tank (I)	25
Hydraulic oil tank (I)	20
Hydraulic circuit capacity (I)	29
Cooling system capacity (I)	4.5
Engine oil (I)	2.4



PERFORMANCE DATA		Std. Arm 1150 mm	Opt. Arm 1350 mm
Max. digging depth	mm	2280	2480
Max. dumping height	mm	2580	2700
Bucket breakout force	daN	15	00
Arm breakout force ISO 6015	daN	990	880
Traction force	daN	17	00
Ground bearing pressure with rubber tracks and canopy (with cabin)	kg/cm ²	0.30	(0.31)
Max. slope		60%	- 30°





GENERAL DIMENSIONS		
Maximum width	mm	990 - 1300
Total height	mm	2370
Tracks width	mm	230
Rear rotation radius	mm	650
Digging arm length standard (optional)	mm	1150 (1350)
Rollers number (for each side)	n°	3

LIFTING CAPACITY CX18D

Opening arm from the rotation's center (m) Lifting capacity (kg) at 1.0 m height Standard counterweight

LIFTING CAPACITY	2	3	Max
Frontal and lifted dozer blade	420	230	180
Lateral, open undercarriage	420	230	180

* Indicates the hydraulic load limit.

The lifting capacity is based on the ISO 10567 and it does not exceed more than the 75% of static tipping load or more than the 87% of the hydraulic lifting capacity of the machine.

Max

Standard dipper stick L = 1.150 mm

STANDARD AND OPTIONS

STANDARD EQUIPMENT

- + Tiltable Cab/Canopy
- (ROPS/TOPS FOPS Level 1) + Heating
- + Automatic Courtesy light
- + Electric plug on the roof for Rotating Beacon
- + Windshield washer
- + Rear-view mirrors (left, right)
- Fabric seat with Mechanical suspension (cab)
- Vinyl seat with Mechanical suspension (canopy)
- + Standard arm

- Boom Lift cylinder and dozer blade cylinder protection
- + Standard counterweight
- + Pedal Swing control
- + 1st Auxiliary (AUX1) circuit with Pedal control
- + AUX1 circuit maximum flow mechanical setting
- + Mechanical diverter between Single effect and Double effect AUX1
- 2 speed travel with Automatic Shift Down (from 2nd to 1st gear if more traction is required) and Shift-up

- + Rubber tracks
- Standard Dozer Blade
- ÷ Extendable undercarriage
- Operator manual
- Ignition key, which opens ÷ every machine lock
- + Standard LED working lights (boom)
- Battery disconnect switch ÷
- Variable Volume Pump ÷
- Standard Hydraulic oil and Lubricants

OPTIONAL EQUIPMENT

- DAB Radio, Bluetooth, USB, + Aux-in (cab only)
- + Anti-Theft
- Travel alarm
- + Long arm
- + Additional counterweight
- + 2nd Auxiliary (AUX2) circuit with Pedal control and flow diverter from boom swing

CASE AFTERMARKET SOLUTIONS

- + Front Protection grid (Level 2)
- + Arm cylinder and bucket cylinder protection

- + Grapple provision (AUX3 with flow diverter from bucket cylinder)
- + Direct Drainage to tank
- + Block valves on dozer blade cylinder
- ÷ Object handling kit (block valves on boom and arm, lifting hook and load chart)
- + Extra LED working lights (cabfront and cab-rear)
- + Rotating beacon
- + CASE Sitewatch and SiteConnect
- + Bio Hydraulic oil and Lubricants
- Hydraulic quick coupler provision (Single or Double Effect)
- + Mechanical and Hydraulic quick couplers
- + Buckets

- + Vast variety of attachments
- + Full range of Mechanical and Hydraulic quick couplers
- + Full range of Buckets

CNH Industrial

Deutschland GmbH Case Baumaschinen Benzstr. 1-3 - D-74076 Heilbronn DEUTSCHLAND

CNH Industrial

Maquinaria Spain, S.A. Avenida Aragón 402 28022 Madrid - ESPAÑA

CNH Industrial France, S.A. 16-18 Rue des Rochettes

91150 Morigny-Champigny FRANCE

CNH Industrial Italia Spa

Lungo Stura Lazio 19 10156, Torino ITALIA

CASE Construction Equipment

Cranes Farm Rd Basildon - SS14 3AD UNITED KINGDOM

NOTE: Standard and optional fittings can vary according to the demands and specific regulations of each country. The illustrations may include optional rather than standard fittings - consult your Case dealer. Furthermore, CNH Industrial reserves the right to modify machine specifications without incurring any obligation relating to such changes.

Conforms to directive 2006/42/EC

CASECE.COM 00800-2273-7373

The call is free from a land line. Check in advance with your Mobile Operator if you will be charged. Toll free number not available from all calling areas.